Board of Trustees Meeting

September 13, 2016

NOTICE OF MEETING BOARD OF TRUSTEES SAN JACINTO COMMUNITY COLLEGE DISTRICT

The Board of Trustees of the San Jacinto Community College District will meet at 4:45 p.m., Tuesday, September 13, 2016, in Room 201 of the Thomas S. Sewell District Administration Building, 4624 Fairmont Parkway, Pasadena, Texas.

BOARD WORKSHOP AGENDA

- I. Call the Meeting to Order
- II. Roll Call of Board Members
- III. Adjournment to closed or executive session pursuant to Texas Government Code Section 551.072 & 551.074 of the Texas Open Meetings Act, for the following purposes:

Real estate - For the purpose of discussing the purchase or exchange of real property.

Personnel Matters - For the deliberation of the appointment, employment, evaluation, reassignment, duties, discipline or dismissal of specific employees.

- IV. Reconvene in Open Meeting
- V. Update on Enrollment
- VI. Update on Bond Refinancing
- VII. Property Tax Discussion and Vote to Place a Proposal for the Adoption of an Ad Valorem Tax Rate at a Future Meeting
- VIII. Review Purchasing Requests
 - IX. Review of Central Campus Site Plan Proposal
 - X. General Discussion of Meeting Items
 - XI. Review Calendar
- XII. Adjournment

Additional Closed Session Authority

If, during the course of the meeting covered by this Notice, the Board should determine that a closed or executive meeting or session of the Board should be held or is required in relation to any items included in this Notice, then such closed or executive meeting or session as authorized by Section 551.001 et seq. of the Texas 2 Government Code (the Open Meetings Act) will be held by the Board at that date,

hour and place given in this Notice or as soon after the commencement of the meeting covered by the Notice as the Board may conveniently meet in such closed or executive meeting or session concerning any and all subjects and for any and all purposes permitted by Sections 551.071, inclusive, of the Open Meetings Act, including, but not limited to:

Section 551.071 – For the purpose of a private consultation with the Board's attorney on any or all subjects or matters authorized by law.

Section 551.072 – For the purpose of discussing the purchase, exchange, lease or value of real property.

Section 551.073 – For the purpose of considering a negotiated contract for a prospective gift or donation.

Section 551.074 – For the purpose of considering the appointment, employment, evaluation, reassignment, duties, discipline or dismissal of a public officer or employee or to hear complaints or charges against a public officer or employee.

Section 551.076 – To consider the deployment, or specific occasions for implementation, of security personnel or devices.

Section 551.084 – For the purpose of excluding a witness or witnesses from a hearing during examination of another witness.

Section 551.087— To discuss or deliberate regarding commercial or financial information that the Board has received from a business prospect that the Board seeks or may seek to have locate, stay, or expand in or near the territory of the College and with which the Board is conducting economic development negotiations or to deliberate the offer of a financial or other incentive to such business prospect.

Should any final action, final decision, or final vote be required in the opinion of the Board with regard to any matter considered in such closed or executive meeting or session, then such final action, final decision, or final vote shall be at either:

- A. The open meeting covered by this Notice upon the reconvening of the public meeting, or
- B. At a subsequent public meeting of the Board upon notice thereof, as the Board shall determine.

<u>Certification as to Posting or Giving of Notice</u>

On this day, September 9, 2016, this notice was posted on a bulletin board located at a place convenient to the public in the central administrative office of the San Jacinto Community College District, 4624 Fairmont Parkway, Pasadena, Texas, the College's website, and is readily accessible to the public upon request.

Brenda Hellver, Ed.D.		

NOTICE OF MEETING BOARD OF TRUSTEES SAN JACINTO COMMUNITY COLLEGE DISTRICT

The Board of Trustees of the San Jacinto Community College District will meet at 6:30 p.m. on Tuesday, September 13, 2016, in Room 104 of the Thomas S. Sewell District Administration Building, 4624 Fairmont Parkway, Pasadena, Texas.

BOARD MEETING AGENDA

- I. Call the Meeting to Order
- II. Roll Call of Board Members
- III. Invocation and Pledge to the Flags
- IV. Special Announcements, Recognitions, Introductions, and Presentations

Introduction of Leadership Changes at Maritime Training and Technology Center

Allatia Harris

- V. Student Success Presentations
- VI. Communications to the Board of Trustees
- VII. Hearing of Such Citizens or Groups of Citizens Desiring to be Heard Before the Board
- VIII. Informative Reports to the Board
 - A. San Jacinto College Financial Statement
 - B. San Jacinto College Foundation Financial Statement
 - C. Capital Improvement Program

ACTION ITEMS

- IX. Consideration of Approval of Amendment to the 2015-2016 Budget for Restricted Revenue and Expenses Relating to Federal and State Grants
- X. Consideration of Policy 2-19: Policy on Electioneering First Reading (Information Only)

PURCHASING REQUESTS

XI. Consideration of Purchasing Requests

CONSENT AGENDA

XII. Consent Agenda

(Any item placed on the consent agenda shall be removed and taken up as a separate matter, if so requested by any member of the Board, otherwise all items will be voted on with one (1) motion.)

- A. Approval of the Minutes for the August 15, 2016 Board Workshop and Regular Board Meeting
- **B.** Approval of the Budget Transfers
- C. Approval of Personnel Recommendations
- D. Approval of the Affiliation Agreements
- E. Approval of the Next Regularly Scheduled Meeting

XIII. Items for Discussion/Possible Action

(Items removed from the Consent Agenda, will be considered at this time)

XIV. Adjournment

Closed Session Authority

If, during the course of the meeting covered by this Notice, the Board should determine that a closed or executive meeting or session of the Board should be held or is required in relation to any items included in this Notice, then such closed or executive meeting or session as authorized by Section 551.001 et seq. of the Texas Government Code (the Open Meetings Act) will be held by the Board at that date, hour and place given in this Notice or as soon after the commencement of the meeting covered by the Notice as the Board may conveniently meet in such closed or executive meeting or session concerning any and all subjects and for any and all purposes permitted by Sections 551.071, inclusive, of the Open Meetings Act, including, but not limited to:

Section 551.071 – For the purpose of a private consultation with the Board's attorney on any or all subjects or matters authorized by law.

Section 551.072 – For the purpose of discussing the purchase, exchange, lease or value of real property.

Section 551.073 – For the purpose of considering a negotiated contract for a prospective gift or donation.

Section 551.074 – For the purpose of considering the appointment, employment, evaluation, reassignment, duties, discipline or dismissal of a public officer or employee or to hear complaints or charges against a public officer or employee.

Section 551.076 – To consider the deployment, or specific occasions for implementation, of security personnel or devices.

Section 551.084 – For the purpose of excluding a witness or witnesses from a hearing during examination of another witness.

Section 551.087— To discuss or deliberate regarding commercial or financial information that the Board has received from a business prospect that the Board seeks or may seek to have locate, stay, or expand in or near the territory of the College and with which the Board is conducting economic development negotiations or to deliberate the offer of a financial or other incentive to such business prospect.

Should any final action, final decision, or final vote be required in the opinion of the Board with regard to any matter considered in such closed or executive meeting or session, then such final action, final decision, or final vote shall be at either:

- A. The open meeting covered by this Notice upon the reconvening of the public meeting, or
- B. At a subsequent public meeting of the Board upon notice thereof, as the Board shall determine.

Certification as to Posting or Giving of Notice

On this day, September 9, 2016, this notice was posted on a bulletin board located at a place convenient to the public in the central administrative office of the San Jacinto Community College District, 4624 Fairmont Parkway, Pasadena, Texas, the College's website, and is readily accessible to the public upon request.

Brenda Hellyer, Ed.D.		

SAN JACINTO COMMUNITY COLLEGE DISTRICT

Statement of Net Position July 31,

<u>Assets</u>	2016	<u>2015</u>
Current assets:		
Cash and cash equivalents	\$ 73,659,506	65,120,488
Investments	-	9,935,119
Accounts receivable - taxes	4,429,775	3,537,410
Accounts receivable	18,475,980	19,663,655
Deferred charges	1,693,372	1,447,226
Inventories	462,236	522,096
Total current assets	98,720,869	100,225,994
Noncurrent assets:		
Restricted cash and cash equivalents	214,407,475	46,162,259
Restricted investments		1,013,607
Capital assets, net	413,816,121	390,062,757
Total noncurrent assets	628,223,596	437,238,623
Total assets	726,944,465	537,464,617
Deferred outflows of resources:		
Deferred outflow related to pensions	4,542,533	
Liabilities		
Current liabilities:		
Accounts payable	9,004,483	11,028,482
Accrued liabilities	6,502,009	5,660,936
Accrued compensable absences and deferred compensation	2,592,077	2,747,035
Deferred revenues	19,141,201	17,778,119
Total current liabilities	37,239,770	37,214,572
Noncurrent liabilities:		
Net pension liability	24,842,147	12
Bonds and notes payable	478,195,625	287,506,403
Total noncurrent liabilities	503,037,772	287,506,403
Total liabilities	540,277,542	324,720,975
Deferred inflows of resources -		
Deferred inflow related to pensions	7,599,287	
Deterred filliow related to pensions	1,399,281	
Net assets		
Beginning of year	\$ 176,203,176	208,536,020
Current year addition	7,406,993	4,207,622
Total net position	183,610,169 \$	212,743,642

1

Consolidated -All Funds (Not Including Capital Improvement Program)

(Not including Capital Improvement Program)	Adjusted Budget	Actual (91.67%)			% of 8/31/15 Actual	
	Adjusted Budget	(21.0770)	Dauget	7/31/15	Actual	
REVENUES:						
State Appropriations	\$ 46,094,872	\$ 41,232,714	89.45	\$ 42,130,944	90.73	
Local Taxes - Maintenance & Operations	59,125,000	60,739,292	102.73	55,321,146	97.73	
Local Taxes - Debt Service	22,879,299	22,406,561	97.93	25,926,577	99.28	
Credit Tuition	41,169,879	41,171,294	100.00	39,524,549	101.04	
Credit Fees	14,514,415	13,450,881	92.67	13,119,023	95.55	
Credit Exemptions & Waivers	(2,843,954)	(3,911,404)	137.53	(3,419,370)	98.63	
Bad Debt	(800,000)	(744,337)	93.04	(1,422,333)	88.90	
Continuing Professional Development	6,445,000	6,407,573	99.42	5,595,315	93.54	
Sales & Services	1,507,900	2,268,372	150.43	2,009,791	95.14	
Investment Income	600,000	466,439	77.74	245,326	92.75	
Auxiliary Services	3,590,000	3,270,294	91.09	3,256,158	86.66	
Grants	69,022,198	47,869,279	69.35	49,784,363	100.56	
Local Grants	2,387,966	1,895,409	79.37	2,240,376	105.91	
Total	263,692,575	236,522,367	89.70	234,311,865	97.36	
EXPENDITURES:						
Instruction	70,778,137	65,338,623	92.31	64,006,321	94.10	
Public Service	5,707,007	5,837,464	102.29	5,026,727	86.18	
Academic Support	29,669,962	14,463,308	48.75	13,340,755	91.39	
Student Services	13,843,223	12,879,745	93.04	13,081,946	88.98	
Institutional Support	67,776,591	50,308,140	74.23	52,668,048	90.27	
Physical Plant	1,766,746	15,647,114	885.65	18,462,757	86.14	
Scholarships and Fellowships	53,277,150	46,616,777	87.50	49,217,345	100.40	
Auxiliary Enterprises	3,811,798	4,276,697	112.20	4,719,556	92.46	
Depreciation	19,589,384	14,594,203	74.50	14,517,145	90.05	
Capital Purchases		(846,697)	-	(4,936,357)	83.37	
Total	266,219,998	229,115,374	86.06	230,104,243	93.06	
TRANSFERS AMOUNG FUNDS:						
Transfers In	2,805,381	3,190,829	-	574,393	-	
Transfers Out	(2,805,381)	(3,190,829)		(574,393)		
Net Increase (Decrease) in Net Position	\$ (2,527,423)	\$ 7,406,993		\$ 4,207,622		

11 Unrestricted Funds

	Adjusted Budget	Actual (91.67%)	% Actual to Adjusted Budget	7/31/15	% of 8/31/15 Actual
REVENUES:					
State Appropriations	\$ 36,486,413	\$ 32,395,282	88.79	\$ 33,614,282	90.50
Local Taxes - Maintenance & Operations	59,125,000	60,739,292	102.73	55,321,146	97.73
Credit Tuition	39,342,879	39,391,304	100.12	37,793,689	101.14
Credit Fees	14,514,415	13,450,881	92.67	13,119,023	95.55
Credit Exemptions & Waivers	(2,843,954)	(3,911,404)	137.53	(3,419,370)	98.63
Bad Debt	(800,000)	(744,337)	93.04	(1,422,333)	88.90
Continuing Professional Development	6,445,000	6,407,573	99.42	5,595,315	93.54
Sales & Services	1,507,900	2,138,636	141.83	1,932,907	95.32
Investment Income	600,000	128,994	21.50	145,499	108.39
Total	154,377,653	149,996,221	97.16	142,680,158	96.45
EXPENDITURES:					
Instruction	62,938,051	60,902,870	96.77	59,483,378	93.72
Public Service	4,811,760	5,258,065	109.28	4,445,962	85.92
Academic Support	13,077,291	10,908,822	83.42	10,404,407	90.22
Student Services	11,806,160	11,588,895	98.16	11,829,603	88.89
Institutional Support	40,110,303	34,711,094	86.54	34,128,622	89.48
Physical Plant	1,766,746	15,647,114	885.65	18,462,757	86.14
Total	134,510,311	139,016,860	103.35	138,754,729	90.66
TRANSFERS AMOUNG FUNDS:					
Transfers In	<u>-</u>	505,960	-	5,427	
Transfers Out	(2,805,381)	(3,041,000)		(571,195)	
Net Increase (Decrease) in Net Position	\$ 17,061,961	\$ 8,444,321		\$ 3,359,661	

Federal Restricted Funds

	Adjusted Budget	Actual (91.67%)	% Actual to Adjusted Budget	7/31/15	% of 8/31/15 Actual
REVENUES:					
Grants	\$ 65,076,281	\$ 45,254,407	69.54	\$ 46,632,059	98.37
Total	65,076,281	45,254,407	69.54	46,632,059	98.37
EXPENDITURES:					
Instruction Public Service Academic Support Student Services Institutional Support Scholarships and Fellowships Total	677,207 255,218 14,772,664 423,635 1,879,117 47,068,440	510,354 173,082 2,286,292 236,190 1,042,572 41,005,917	75.36 67.82 15.48 55.75 55.48 87.12	480,590 166,803 1,353,733 169,337 884,756 43,576,840	95.02 86.42 89.56 100.11 88.92 98.97
TRANSFERS AMOUNG FUNDS:	00,070,201	13,231,107	05.51	+0,032,039	96.37
Transfers In Transfers Out		-	<u>-</u>		-1
Net Increase (Decrease) in Net Position	\$ -	\$ -		\$ -	

State Restricted Funds					
			% Actual to		% of
	Adjusted	Actual	Adjusted		8/31/15
	Budget	(91.67%)	Budget	7/31/15	Actual
REVENUES:					
State Paid Benefits	\$ 9,608,459	\$ 8,837,432	91.98	\$ 8,516,662	91.65
Grants	3,945,917	2,614,872	66.27	3,152,304	150.15
Total	13,554,376	11,452,304	84.49	11,668,966	102.44
EXPENDITURES:	3-4				
Instruction	7,107,263	3,829,956	53.89	4,007,368	100.00
Public Service	415,547	257,718	62.02	265,729	88.08
Academic Support	1,407,388	1,082,577	76.92	990,676	113.88
Student Services	1,532,236	1,002,446	65.42	1,016,054	87.95
Institutional Support	266,703	3,122,477	1170.77	2,982,503	97.14
Scholarships and Fellowships	2,825,239	2,157,130	76.35	2,406,636	121.10
Total	13,554,376	11,452,304	84.49	11,668,966	102.44
TRANSFERS AMOUNG FUNDS:					
Transfers In		1 - 1	_	-	-
Transfers Out		-	-		
Total			-		
Net Increase (Decrease) in Net Position	\$ -	\$ -		\$ -	

Local Restricted Funds					
	Adjusted Budget	Actual (91.67%)	% Actual to Adjusted Budget	7/31/15	% of 8/31/15 Actual
REVENUES:					
Local Grants	\$ 2,387,966	\$ 1,895,409	79.37	\$ 2,240,376	105.91
Total	2,387,966	1,895,409	79.37	2,240,376	105.91
EXPENDITURES:	10				
Instruction	55,616	78,059	140.35	19,117	77.04
Public Service	224,482	148,599	66.20	148,233	90.57
Academic Support	412,619	185,617	44.99	591,939	86.51
Student Services	81,192	52,214	64.31	66,952	96.06
Institutional Support	57,917	62,926	108.65	82,504	91.15
Scholarships and Fellowships	1,556,471	1,532,527	98.46	1,471,679	119.12
Total	2,388,297	2,059,942	86.25	2,380,424	104.94
TRANSFERS AMOUNG FUNDS:					
Transfers In	331	271,982	-	141,211	-
Transfers Out		(149,829)		(3,198)	
Net Increase (Decrease) in Net Position	\$ -	\$ (42,380)		\$ (2,035)	

27 Texas Public Education Grant

	Adjusted Budget	Actual (91.67%)	% Actual to Adjusted Budget	7/31/15	% of 8/31/15 Actual
REVENUES:					
Credit Tuition	\$ 1,827,000	\$ 1,779,990	97.43	\$ 1,730,860	99.03
Total	1,827,000	1,779,990	97.43	1,730,860	99.03
EXPENDITURES:					
Scholarships and Fellowships	1,827,000	1,921,203	105.16	1,762,190	99.59
Total	1,827,000	1,921,203	105.16	1,762,190	99.59
TRANSFERS AMOUNG FUNDS:					
Transfers In Transfers Out	-	-	-	1-	
Net Increase (Decrease) in Net Position	\$ -	\$ (141,213)		\$ (31,330)	

28 Private Gifts and Donations

	Adjusted Budget	Actual (91.67%)	% Actual to Adjusted Budget	7/31/15	% of 8/31/15 Actual
REVENUES:					
Sales & Service	\$ -	\$ 129,736		\$ 76,884	90.97
Total		129,736		76,884	90.97
EXPENDITURES:					
Instruction	-	17,384		15,868	94.01
Total		17,384		15,868	94.01
Net Increase (Decrease) in Net Position	\$ -	\$ 112,352		\$ 61,016	

Auxiliary Enterprises

REVENUES:	Adjusted Budget	Actual to Actual Adjusted (91.67%) Budget 7/31/15		% of 8/31/15 Actual	
REVENUES:					
Sales & Services Auxiliary Services	\$ - 3,590,000	\$ 111,968 3,158,326	87.98	\$ 96,418 3,159,740	21.44 95.53
Total	3,590,000	3,270,294	91.09	3,256,158	86.66
EXPENDITURES:					
Non-Instructional Labor	927,437	830,086	89.50	1,130,057	86.21
Benefits	210,000	403,001	191.91	461,939	88.13
Supplies	849,811	608,448	71.60	651,441	87.96
Travel	230,521	505,619	219.34	512,945	91.80
Contracted Services	348,683	320,196	91.83	353,681	94.57
Capital Outlay	3,163	8,848	279.73	=	-
Scholarships and Fellowships	1,183,663	1,581,905	133.64	1,599,799	101.03
Utilities	58,520	18,594	31.77	9,694	75.59
Total	3,811,798	4,276,697	112.20	4,719,556	92.46
TRANSFERS AMOUNG FUNDS:					
Transfers In Transfers Out	221,798	1,006,403		2,113	
Net Increase (Decrease) in Net Position	\$ -	\$ -		\$ (1,461,285)	

95 Retirement of Indebtedness

	Adjusted Budget	Actual (91.67%)	% Actual to Adjusted Budget	7/31/15	% of 8/31/15 Actual	Prior Year Actual 8/31/15
REVENUES						
Investment Income Local Taxes - Debt Service	\$ - 22,879,299	\$ 337,445 22,406,561	97.93	\$ 99,827 25,926,577	76.63 99.28	\$ 130,273 26,115,343
Total	22,879,299	22,744,006		26,026,404	99.16	26,245,616
EXPENDITURES						
Institutional Support	25,462,551	11,369,071	44.65	14,589,663	90.89	16,052,460
Total	25,462,551	11,369,071	44.65	14,589,663	90.89	16,052,460
TRANSFERS AMOUNG FUNDS:						
Transfers In Transfers Out	2,583,252	1,406,484	54.45	425,642	100.00	425,642
Net Increase (Decrease) in Net Position	\$ -	\$ 12,781,419		\$ 11,862,383		\$ 10,618,798

97 Investment in Plant

	Adjusted Budget	Actual (91.67%)	% Actual to Adjusted Budget	7/31/15	% of 8/31/15 Actual
EXPENDITURES					
Depreciation Capital Purchases	\$ 19,589,384	\$ 14,594,203 (846,697)	74.50	\$ 14,517,145 (4,936,357)	90.05 83.37
Total	19,589,384	13,747,506		9,580,788	96.20
Net Increase (Decrease) in Net Position	\$ (19,589,384)	\$ (13,747,506)		\$ (9,580,788)	

Capital Improvement Program

12 18

91 Capital Projects

	isted dget		ctual .67%)	_	7/31/15
REVENUES:					
Investment Income	\$ 	\$			(1,109)
Total	 		<u> </u>	-	(1,109)
EXPENDITURES:					
Bond Programs	 	27	,662,751		21,188,931
Total		27	,662,751		21,188,931
Net Increase (Decrease) in Net Position	\$ 	\$ (27	,662,751)	\$	(21,190,040)



Monthly Investment Report July 31, 2016



INVESTMENT PROFESSIONAL



The Fireworks of July

The fireworks that started on the 4th of July continued and paled in comparison to various events throughout July and each one roiled the markets. Coming off the **Brexit vote** in late June global investors moved to US markets to dampen the uncertainty caused by that vote. The actual move of Britain from the EU will take years of negotiations to assure that some participation in the EU remains without making it too attractive to other dissatisfied EU members. The Post Traumatic Stress created from it will remain but was quickly over-run by other events.

The uncertainty did not extend to the **equity markets** as US indices ran for a four day historic high. Sound quarterly earnings contributed as did an unexpected employment report showing an addition of 287,000 jobs in June. That 8 month high jump from a very weak May number (147,000) put a positive view on potential action by the Fed at its July meeting.

15

The Fed however remained **solidly accommodative** and left rates stable although their statement noted lessening risks to the economy. The Committee fell back on "soft" business investment and low inflation which is "expected to remain low in the near term." Although there are economists calling for negative rates in the US, the FOMC appears to be waiting for an opportunity to hike rates.

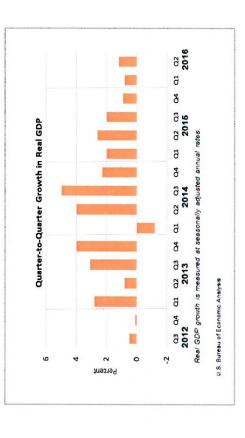
Other **central banks** are not reluctant however and the Bank of England and Japan as well as the EU have promised intervention and are poised to either cut rates or add to existing quantitative easing.

Having both Democratic and Republican **conventions** in July also added to market volatility. As the campaigns shift into high gear, the rhetoric and mud-slinging will do nothing to calm fears across the globe.

21

The positives were over-matched by **terrorists** and violence during the month. Attacks in Nice, Istanbul, Dallas and across the globe continued to shatter confidence. With the arrival of the Olympics in August this fear will linger. Public funds going to fight terrorists reduces funds which could be directed at building infrastructure and increasing fiscal stimulus in any country leaving the central banks to make any positive progress.

The month ends with major changes on the horizon in **European banking** institutions and **money funds**, both of which add uncertainty to the investing public. Money market mutual funds will be changed forever in October. In an effort to increase transparency and liquidity, "prime" funds will no longer 'strive to maintain a \$1 NAV.' These institutional funds will float in price like any other mutual fund. As changes are incorporated and stress tests and gateways that can be closed to redemptions are put in place, the *prime* funds have fallen to under \$1 trillion in assets for the first time in 20 years. Most of that money is running into standard money market funds which helps keep short-term rates low.



Will the Fireworks Continue?



Another source of fireworks which is poised for the global central stage is the plight of **Italian banks**. Italy, Europe's 4th largest economy, is one of its weakest. Public debt stands at 135% of GDP. Amid a truly moribund economy the Italian banks are holding some \$400 billion in souring debt (a fifth of the nation's GDP and most of it consumer debt). They need assistance to stay afloat. Investors have fled and some banks are on the cusp of failing. A key bank – the world's oldest - Monte dei Paschi di Siena is now worth a 10th of its book value and is only one in such a position.

The greatest concern for the banks also echoes back to Brexit and the dispute over control from Brussels. The Italian banks need a huge infusion of cash but EU rules do not allow governments to bail out banks until investors take the losses first: called *bailing in* creditors. This basically sound and well founded idea has dire consequences however. The single £ currency is widely blamed for the situation and may be another challenge to the EU in the near future. Spain and Greece are both held back economically because of the strength of the euro and if their banks weaken further the same question will arise. Even a temporary cash infusion may not calm the fears of both debtors and creditors under the current EU structure.

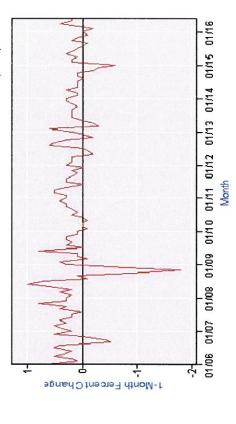
16

On the US domestic front the situation is also not clear. **Conflicting data** on growth oscillates month to month. Employment is strong but with down months the monthly average has fallen from 200,000 to 147,000 a month. The average Industrial production and capacity utilization have both been up slightly, which should show an increase in manufacturing and business investment, but inflation (PPI and CPI) has been soft with PPI core up only 0.9% YOY. Consumer confidence has been strong which could be partially the result of low oil prices and deflationary trends. Consumer spent more (+0.4%) but with incomes declining households are inclined to tap their savings. The savings rate has decreased to a year low at 5.3%.

GDP was shocking news this month, although growth has been lagging, there has been a general upward trend but GDP, which was expected to come in at 2.5% for the second quarter, was dismally lower at 1.5%.

Within GDP, a 4.2% surge in consumption focused in April added 2.8% to Q2 growth but other major categories subtracted 1.6%, with broad weakness. Weak US net exports subtracted from the GDP as well as lack of inventory investment. The strong dollar will continue to throw the balance of trade to imports as other countries rush to sell product at reduced prices. Finally, not only was 2Q dispiriting but 1Q was revised lower from 1.1% to 0.8%. Making a 2% or above in GDP in 2016 will be an unbill climb.

NFLATION JUST CAN'T GET TRACTION (CPI)

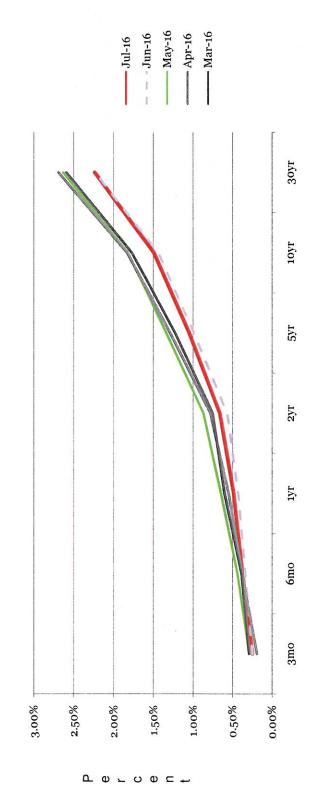


22



Rates are Pummeled

- The impact of Brexit was apparent across the curve —but as the market settles down, the rates are moving higher once again especially in the short end.
- International funds moved in to US money market funds taking the front end lower and the changes from \$1 money funds to NAV floating rates have also compounded confusion, which will move funds slowly back out the curve and into other markets.
- The long end is staying at Brexit levels but will probably now concentrate on Fed movements and indications as we wait for new employment numbers in July through September.



End of Month Rates - Full Yield Curve - Fed Funds to 30yr



General Portfolio

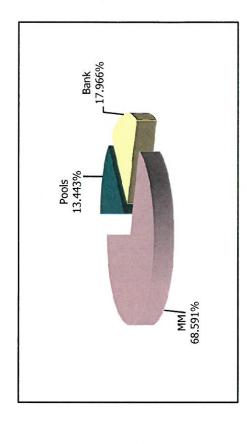
As of July 31, 2016

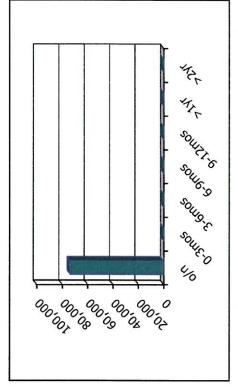
P&A constantly reviews your portfolio for optimal asset allocation and a controlled average maturity because a diversified portfolio can better adjust to volatile market conditions.

The very short-term rates have moved up in the last quarter offering some opportunities for diversification — especially for those with access to commercial paper. Past one year there are many more alternatives as rates creep up.

Banks remain *uninterested* in new deposits and municipal debt has become less attractive as the supply of new muni bonds dries up. Few outperform the agencies at this point in time.

It is still time to reduce cash balances and stretch out longer and into the two year area if possible.







Bond Portfolio

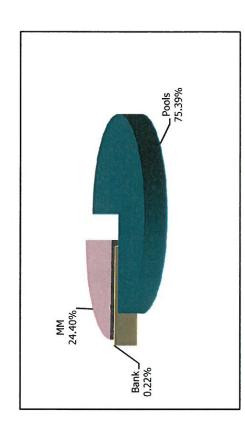
As of July 31, 2016

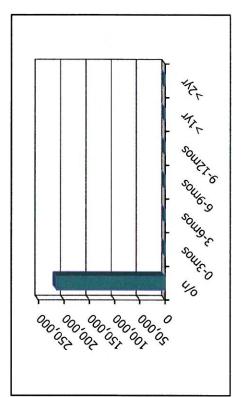
P&A constantly reviews your portfolio for optimal asset allocation and a controlled average maturity because a diversified portfolio can better adjust to volatile market conditions.

The very short-term rates have moved up in the last quarter offering some opportunities for diversification — especially for those with access to commercial paper. Past one year there are many more alternatives as rates creep up.

Banks remain *uninterested* in new deposits and municipal debt has become less attractive as the supply of new muni bonds dries up. Few outperform the agencies at this point in time.

It is still time to reduce cash balances and stretch out longer and into the two year area if possible.





PATTERSON B ASSOCIATES INVESTMENT PROPERSIONALS

San Jacinto Community College Portfolio Management Portfolio Summary July 31, 2016

901 S. MoPac Suite 195 Austin, TX 78746 Patterson & Associates

Investments	Par Value	Market Value	Book Value	% of Portfolio	Term	Days to Maturity	YTM 365 Equiv.	
Passbook/Checking Accounts	13,233,775.12	13,233,775.12	13,233,775.12	4.59	-	۲	0.000	
Investment Pools/Money Markets	274,833,205.63	274,833,205.63	274,833,205.63	95.41	-	-	0.352	
Investments	288,066,980.75	288,066,980.75	288,066,980.75	100.00%	-	-	0.336	

Fiscal Year To Date 473,917.03 July 31 Month Ending 82,093.44 **Total Earnings Current Year** The following reports are submitted in accordance with the Public Funds Investment Act (Texas Gov't Code 2256). The reports also offer supplemental information not required by the Act in order to fully inform the governing body of the San Jacinto Community College/Foundation of the position and activity within the College's and Foundation's portfolio of investments. The reports include a management summary overview, a detailed inventory report for the end of the period, a transaction report, as well as graphic representations of the provide full disclosure to the governing body.

-, Vice Chancellor of Fiscal Affairs

王

AP PM (PRF_PM1) 7.3.0 Report Ver. 7.3.5

Portfolio SJCC



San Jacinto Community College Summary by Type July 31, 2016 Grouped by Fund

Patterson & Associates 901 S. MoPac Suite 195 Austin, TX 78746

	Z	Number of	Par		, of	Average	Average Days
Security Type	vul	Investments	Value	Book Value	Portfolio	YTM 365	YTM 365 to Maturity
Fund: Bond Funds							
Investment Pools/Money Markets		10	214,407,474.62	214,407,474.62	74.43	0.364	1
	Subtotal	10	214,407,474.62	214,407,474.62	74.43	0.364	-
Fund: Consolidated Portfolio							
Passbook/Checking Accounts		6	13,233,775.12	13,233,775.12	4.59	0.000	
Investment Pools/Money Markets		9	60,425,731.01	60,425,731.01	20.98	0.308	-
	Subtotal	15	73,659,506.13	73,659,506.13	25.57	0.253	1
	Total and Average	25	288,066,980.75	288,066,980.75	100.00	0.336	_

INVESTMENT PROPESSIONALS

Patterson & Associates 901 S. MoPac Suite 195 Austin, TX 78746

San Jacinto Community College Fund BOND - Bond Funds Investments by Fund July 31, 2016

CUSIP	Investment #	Issuer	Purchase Date	Book Value	Par Value	Market Value	Current Rate	YTW 360	YTM 365	Maturity Days To Date Maturity
Investment Pools/Money Markets	/Money Markets									
708340211	10064	JPM - Debt Service	12/05/2007	468,107.79	468,107.79	468,107.79	0.080	0.078	0.080	-
XXX794	10228	East West ICS 08 Bond Proceeds	09/09/2014	9,752,948.43	9,752,948.43	9,752,948.43	0.350	0.345	0.350	-
XXX844	10229	East West ICS Debt Service	09/09/2014	12,043,179.46	12,043,179.46	12,043,179.46	0.350	0.345	0.350	-
86-72000794	10231	East West MM 08 Bond Proceeds	09/09/2014	250,074.32	250,074.32	250,074.32	0.350	0.345	0.350	-
86-72004242	10233	East West MM 15 Bond Proceeds	08/06/2015	30,010,212.29	30,010,212.29	30,010,212.29	0.350	0.345	0.350	~
86-72000844	10232	East West MM Debt Service	09/09/2014	250,074.32	250,074.32	250,074.32	0.350	0.345	0.350	-
66666666	10084	LSIP GOF - 2008 Bond Proceeds	10/03/2008	4,713,416.85	4,713,416.85	4,713,416.85	0.370	0.364	0.370	-
999999917	10234	LSIP GOF - 2015 Bond Proceeds	08/06/2015	3,942,610.65	3,942,610.65	3,942,610.65	0.370	0.364	0.370	~
999999918	10235	LSIP GOF - 2016 Bond Proceeds	04/20/2016	150,147,683.74	150,147,683.74	150,147,683.74	0.370	0.364	0.370	•
999999916	10106	LSIP GOF - Debt Service	07/30/2009	2,829,166.77	2,829,166.77	2,829,166.77	0.370	0.364	0.370	-
2		Subtotal	al and Average	214,407,474.62	214,407,474.62	214,407,474.62		0.359	0.364	1
2		Total Investments and Average	ts and Average	214,407,474.62	214,407,474.62	214,407,474.62		0.359	0.364	-

Portfolio SJCC AP FI (PRF_FI) 7.1.1 Report Ver. 7.3.5

0.253

0.250

73,659,506.13

73,659,506.13

73,659,506.13

Total Investments and Average

Page 2

			Purchase				Current	ΥTM	ΨL	Maturity Days To
CUSIP	Investment #	Issuer	Date	Book Value	Par Value	Market Value	Rate	360	365	Date Maturity
Passbook/Checking Accounts	ing Accounts									
1390012195A	10164	Bank of America - Operating	09/01/2015	7,811.74	7,811.74	7,811.74				~
999999914	10089	Credit Cards - In Transit	09/01/2015	236,308.79	236,308.79	236,308.79				-
708340062	10086	Disbursements	09/01/2015	-353,107.38	-353,107.38	-353,107.38				_
707759296	10069	JPM - Federal Programs	09/01/2015	0.00	0.00	0.00				~
707759338	10062	JPM - Operating	09/01/2015	13,383,948.87	13,383,948.87	13,383,948.87				-
707759346	10085	Payroll Fund	09/01/2015	-50,648.16	-50,648.16	-50,648.16				-
999999913	10088	Petty Cash	09/01/2015	18,778.00	18,778.00	18,778.00				-
707759353	10181	Student Deferred Income	09/01/2015	00.00	0.00	0.00				~
707759361	10103	JPM - Workmen's Comp	09/01/2015	-9,316.74	-9,316.74	-9,316.74				-
			Subtotal and Average	13,233,775.12	13,233,775.12	13,233,775.12	8	0.000	0.000	-
Investment Pools/Money Markets	s/Money Markets									
0 XXX810	10227	East West ICS	09/09/2014	40,032,958.74	40,032,958.74	40,032,958.74	0.350	0.345	0.350	-
86-7200810	10230	East West MM	09/09/2014	250,074.32	250,074.32	250,074.32	0.350	0.345	0.350	_
99999993	10034	LSIP GOF - Operating	09/01/2007	7,602.63	7,602.63	7,602.63	0.370	0.364	0.370	-
707759320	10035	JPM - Money Market	09/01/2007	10,001,114.73	10,001,114.73	10,001,114.73	0.080	0.078	0.080	-
96666666	10038	TCB - Money Market	09/26/2007	239,587.09	239,587.09	239,587.09	0.350	0.345	0.350	\$
99999991	10032	TexPool	09/01/2007	9,894,393.50	9,894,393.50	9,894,393.50	0.369	0.363	0.369	-
			Subtotal and Average	60,425,731.01	60,425,731.01	60,425,731.01		0.304	0.308	-



San Jacinto Community College Interest Earnings

Patterson & Associates 901 S. MoPac Suite 195 Austin, TX 78746

Sorted by Fund - Fund July 1, 2016 - July 31, 2016 Yield on Beginning Book Value

										Ad	Adjusted Interest Earnings	ırnings
CUSIP	Investment #	Fund	Security Type	Ending Par Value	Beginning Book Value	Ending Book Value	Maturity Date	CurrentAnnualized Rate Yield	nualized Yield	Interest Earned	Amortization/ Accretion	Adjusted Interest Earnings
Fund: Bond Funds	spui											
708340211	10064	BOND	RRP	468,107.79	330,646.78	468,107.79		0.080	0.098	27.63	0.00	27.63
66666666	10084	BOND	RRP	4,713,416.85	4,713,514.81	4,713,416.85		0.370	0.367	1,467.49	0.00	1,467.49
999999916	10106	BOND	RRP	2,829,166.77	2,826,720.48	2,829,166.77		0.370	0.367	880.84	0.00	880.84
XXX794	10228	BOND	RRP	9,752,948.43	9,752,804.80	9,752,948.43		0.350	0.350	2,898.43	00.00	2,898.43
XXX844	10229	BOND	RRP	12,043,179.46	12,036,652.02	12,043,179.46		0.350	0.350	3,578.81	0.00	3,578.81
86-72000794	10231	BOND	RRP	250,074.32	250,071.91	250,074.32		0.350	0.350	74.32	0.00	74.32
86-72000844	10232	BOND	RRP	250,074.32	250,071.92	250,074.32		0.350	0.350	74.32	00.00	74.32
86-72004242	10233	BOND	RRP	30,010,212.29	35,010,068.45	30,010,212.29		0.350	0.343	10,212.29	00.00	10,212.29
2166666666 A	10234	BOND	RRP	3,942,610.65	1,472,555.79	3,942,610.65		0.370	0.387	483.65	00.00	483.65
999999918	10235	BOND	RRP	150,147,683.74	150,100,936.25	150,147,683.74		0.370	0.367	46,747.49	0.00	46,747.49
			Subtotal	214,407,474.62	216,744,043.21	214,407,474.62			0.361	66,445.27	00.0	66,445.27
Fund: Consolic	Fund: Consolidated Portfolio											
99999991	10032	GEN	RRP	9,894,393.50	6,245,879.85	9,894,393.50		0.369	0.470	2,493.66	00.0	2,493.66
96666666	10038	GEN	RRP	239,587.09	239,520.48	239,587.09		0.350	0.327	66.61	00.00	66.61
707759320	10035	GEN	RRP	10,001,114.73	20,001,642.51	10,001,114.73		0.080	0.066	1,114.73	00.00	1,114.73
99999993	10034	GEN	RRP	7,602.63	6,430.11	7,602.63		0.370	0.434	2.37	0.00	2.37
XXX810	10227	GEN	RRP	40,032,958.74	40,010,896.89	40,032,958.74		0.350	0.350	11,896.48	00.00	11,896.48
86-7200810	10230	GEN	RRP	250,074.32	250,071.92	250,074.32		0.350	0.350	74.32	0.00	74.32
			Subtotal	60,425,731.01	66,754,441.76	60,425,731.01			0.276	15,648.17	00.0	15,648.17
			Total	274,833,205.63	283,498,484.97	274,833,205.63			0.341	82,093.44	0.00	82,093.44

AP IE (PRF_IE) 7.2.0 Report Ver. 7.3.5 Portfolio SJCC

San Jacinto College Foundation Statement of Financial Position As of July 31, 2016

ASSETS	
Current Assets	
Checking/Savings	
General Fund	1,165,879
Other Funds	
Total Checking/Savings	1,165,879
Accounts Receivable	
Pledges Receivable	254,100
Special Events Receivables	31,595
Total Accounts Receivable	285,695
Other Current Assets	
Short Term Investments	
Goldman Sachs	9,368,035
Capital Bank CD	201,834
Prosperity Bank	201,352
Total SJC Short Term Investments	9,771,221
Total Current Assets	11,222,795
TOTAL ASSETS	11,222,795
TOTAL ASSETS LIABILITIES & EQUITY	11,222,795
	11,222,795
LIABILITIES & EQUITY	11,222,795
LIABILITIES & EQUITY Liabilities	11,222,795
LIABILITIES & EQUITY Liabilities Current Liabilities	11,222,795 635
LIABILITIES & EQUITY Liabilities Current Liabilities Accounts Payable	
LIABILITIES & EQUITY Liabilities Current Liabilities Accounts Payable Event Payable	635 147,924
LIABILITIES & EQUITY Liabilities Current Liabilities Accounts Payable Event Payable Grants Payable	635
LIABILITIES & EQUITY Liabilities Current Liabilities Accounts Payable Event Payable Grants Payable Programs Payable	635 147,924 33,164
LIABILITIES & EQUITY Liabilities Current Liabilities Accounts Payable Event Payable Grants Payable Programs Payable Endowments Payable	635 147,924 33,164 77,831 126,311
LIABILITIES & EQUITY Liabilities Current Liabilities Accounts Payable Event Payable Grants Payable Programs Payable Endowments Payable Scholarship Payables	635 147,924 33,164 77,831
LIABILITIES & EQUITY Liabilities Current Liabilities Accounts Payable Event Payable Grants Payable Programs Payable Endowments Payable Scholarship Payables Student Success Payables	635 147,924 33,164 77,831 126,311 14,062
LIABILITIES & EQUITY Liabilities Current Liabilities Accounts Payable Event Payable Grants Payable Programs Payable Endowments Payable Scholarship Payables Student Success Payables Total Accounts Payable	635 147,924 33,164 77,831 126,311 14,062 399,928
LIABILITIES & EQUITY Liabilities Current Liabilities Accounts Payable Event Payable Grants Payable Programs Payable Endowments Payable Scholarship Payables Student Success Payables Total Accounts Payable Total Current Liabilities	635 147,924 33,164 77,831 126,311 14,062 399,928
LIABILITIES & EQUITY Liabilities Current Liabilities Accounts Payable Event Payable Grants Payable Programs Payable Endowments Payable Scholarship Payables Student Success Payables Total Accounts Payable Total Current Liabilities Total Liabilities	635 147,924 33,164 77,831 126,311 14,062 399,928
LIABILITIES & EQUITY Liabilities Current Liabilities Accounts Payable Event Payable Grants Payable Programs Payable Endowments Payable Scholarship Payables Student Success Payables Total Accounts Payable Total Current Liabilities Total Liabilities Equity	635 147,924 33,164 77,831 126,311 14,062 399,928 399,928
LIABILITIES & EQUITY Liabilities Current Liabilities Accounts Payable Event Payable Grants Payable Programs Payable Endowments Payable Scholarship Payables Student Success Payables Total Accounts Payable Total Current Liabilities Equity Net Assets	635 147,924 33,164 77,831 126,311 14,062 399,928 399,928

TOTAL LIABILITIES & EQUITY

11,222,795

San Jacinto College Foundation Statement of Activities For the Period Ending July 31, 2016

	2016	2015	Change
Ordinary Income/Expense			
Income			
Contributions			
Grant Contributions	0	0	0
Permanently Restricted	100,965	340	100,625
Program Sponsorship	50,000	0	50,000
Unrestricted Foundation	0	0	0
Temporarily Restricted	10,510	49,560	(39,050)
Total Contributions	161,475	49,900	111,575
Other Income			
Special Events	380	25,100	(24,720)
Investment Incomes	3,894	10,583	(6,689)
Realized Gain / (Loss)	1,211,430	0	1,211,430
Unrealized Gain / (Loss)	(1,200,167)	92,008	(1,292,175)
Total Other Income	15,538	127,691	(112,154)
Total Income	177,013	177,591	(579)
Expense			
Programs			
Scholarships Awarded	20,181	65,250	(45,069)
Grants Awarded	0	0	0
Programs Sponsored	0	0	0
Student Success Initiatives	0	0	0
Total Programs	20,181	65,250	(45,069)
Supporting Services			
Management and General	1,604	1,124	480
Fundraising	0	596	(596)
Sponsorship Expense	0	1,070	(1,070)
Total Supporting Services	1,604	2,791	(1,187)
Total Expense	21,785	68,041	(46,256)
Net Ordinary Income	155,228	109,551	45,677
Other Income / Expenses			
Net Other Income	155,228	109,551	45,677



Contributions

Donors Amount Fund

Barnes and Nobles College Bookstore, Coca Cola Company,

Corporations 60,000 Wal-Mart

Foundations 100,000 Sure Foundation

Individuals 100 Jennifer Puryear Endowment

Total Donation 160,100

Employee Contributions

Catherine O'brien Emergency Fund, Gala, Golf, John Locke

Various 2,255 Memorial, Promise for their Future

3

Total Employee Contributions 2,255

Total Contributions 162,355

33

				Cons	truction Pro	jects					
				Α	s of July 31, 20	16					
Project	Base Budget	Budget Adjustments	Current Budget	Executed Change Orders	Encumbered Funds		FY16 Expenditures	Total Expenditures	Moved to Construction in Process	Remaining Balance	Percent of Budget Encumbered/ Expensed
Capital Projects F15088 - NC Baseball BP Facility (cash donations)	39,600	192,579	232,179		654	420	227,684	228,104	228,104	3,421	98.53%
Sub-total	39,600 39,600	192,579	232,179 232,179	-	654 654	420 420	227,684	228,104 228,104	228,104 228,104	3,421	98.53% 98.53%
Repair and Renovation	39,000	192,579	232,179	_	634	420	221,004	220,104	220,104	3,421	96.53%
F16068 - CC Exterior Awning and Sidewalks C6	16.026	_	16,026	_	16.026	_	_	-	_	_	100.00%
F16079 - CC C42 Dorm HVAC	8.024	_	8.024	_	7.870		_			154	98.08%
F16086 - CC Tier 1 Upgrade	4,326	_	4,326	_	4,326	_	_	-	-	-	100.00%
F16093 - CC Office Reconfiguration C11.2031	3.878	-	3,878	_	3,878	-	_	-	-	_	100.00%
F16095 - CC Dorm Renovation C-42	5.000	-	5,000	-	5,000	-	_	-	-	_	100.00%
F16101 - CC Concrete Replacement C18	2,500	-	2,500	_	2,500	-	_	-	-	_	100.00%
F16053 - NC N8.250A Wall Removal	4,308	-	4,308	-	4,308	-	_	-	-	-	100.00%
F16060 - NC N10.230 New Offices	24.144	-	24.144	-	24,144	-	_	-	-	-	100.00%
F16084 - NC N6.133 Office Reconfiguration	2,989	-	2,989	-	2,273	-	716	716	-	-	100.00%
F16090 - NC Tier 1 Upgrade N10.211	1,515	-	1,515	-	1,515	-	-	-	-	-	100.00%
F16102 - NC N8.130 Replace Door	1,663	-	1,663	-	1,663	-	-	-	-	-	100.00%
F16048 - SC Occup Therapy Prog S1.231	4,176	-	4,176	-	1,676	-	-	-	-	2,500	40.13%
F16049 - SC Occup Therapy Prog S1.212	3,130	-	3,130	-	630	-	-	-	-	2,500	20.13%
F16058 - SC Copy Room Renovation S10.215	4,663	-	4,663	-	4,663	-	_	-	-	-	100.00%
F16077 - SC S6.121 Student Development	3,697	-	3,697	-	3,697	-	-	-	-	-	100.00%
F16092 - SC South Asphalt Repairs	47,729	-	47,729	-	47,729	-	-	-	-	-	100.00%
F16094 - SC Outlet for Copier S8.2017	1,325	-	1,325	-	1,325	-	-	-	-	-	100.00%
F16101 - SC Concrete Replacement S15	8,063	-	8,063	-	8,063	-	-	-	-	-	100.00%
F16081 - Dist A1.114 Renovation for OGM	195,710	-	195,710	-	195,061	-	350	350	-	299	99.85%
F16101 - Dist Concrete Replacement A1	8,150	-	8,150	-	8,150	-	-	-	-	-	100.00%
F16004- 6 Dist - Other Projects	20,000	4,054	24,054	-	6,130	-	17,924	17,924	-	-	100.00%
Sub-total	371,016	4,054	375,070	-	350,627	-	18,990	18,990	-	5,453	98.55%
Projects Substantially Complete											
F16001 - CC - Other Projects	5,000	279	5,279	-	452	-	4,827	4,827	-	-	100.00%
F16002 - NC - Other Projects	5,000	2,237	7,237	-	557	-	6,680	6,680	-	-	100.00%
F16100 - NC Fence for Wildlife Area	14,000	-	14,000	-	14,000	-	-	-	-	-	100.00%
F16025 - SC Renovate S8.2002	23,828	-	23,828	-	1,755	-	22,073	22,073	-	-	100.00%
F16080 - SC Chill Water Line Abatement S8	8,860	-	8,860	-	8,860	-	-	-	-	-	100.00%
F15098 - Dist Admin West Bldg Parking Lot P2	6,000	106,025	112,025	-	13,866	3,000	95,159	98,159	-	-	100.00%
F16030 - Dist Marketing A1.210	109,444	1,705	111,149		1,705		108,171	108,171	-	1,273	98.86%
F16040 - Dist Campus Roof Survey	13,095	-	13,095	-	13,095	-	-	-	-	-	100.00%
F16059 - Dist SBDC RR Remodel	1,650	-	1,650	-	150	-	1,500	1,500	-	-	100.00%
F16075 - Dist Board Room Tables and Chairs	16,000	-	16,000	-	15,006	-	-	-	-	994	93.79%
F16076 - Dist Purchasing Suite Sound Mask	3,154	-	3,154	-	3,154	-	-	-	-	-	100.00%
F16078 - Dist A1.200c Furniture	1,816	-	1,816	-	1,816	-	-	-	-	-	100.00%
Sub-total	207,847	110,246	318,093	-	74,416	3,000	238,410	241,410	-	2,267	99.29%

Projects Closed											
721101 - CC Misc	3,122	(2,897)	225	_	_	225	_	225	-	_	100.00%
F15003 - CC Misc	10,000	(4,678)	5,322	_	_	2.947	2,375	5,322	_	_	100.00%
F16055 - CC C31 Electrical Outlets	5.955	(4,070)	5,955	-	-	2,341	5.955	5,955	_		100.00%
F16056 - CC Evergreen VI Central Campus	97.936	4,273	102.209	-	-		102.209	102.209	_		100.00%
F15072 - CC Frels Dividing Wall 355-361	9.700	31.493	41.193	-	_	34.748	6.445	41.193	_	-	100.00%
F15072 - CC Fleis Dividing Wall 353-361 F15073 - CC Hallway Lamp Replacement	9,762	20.062	29.824	-	-	29.824	0,440	29.824	-	-	100.00%
F15073 - CC Hallway Lamp Replacement F15083 - CC Bldg 30 Electrical Upgrades	34,847	20,002	34,847		-	29,024	34,847	34,847	-		100.00%
F16013 - CC Bildy 30 Electrical Opgrades F16013 - CC Ballroom Fans C14.264	43.013	(00,400)		-	-				-		
		(23,426)	19,587	-	-	-	19,587	19,587	-		100.00%
F16016 - CC Business Center C14.204	35,427	1,608	37,035	-	-	-	37,035 3.941	37,035	-	-	100.00%
F16022 - CC Student Center Shades	7,569 4.911	(3,628)	3,941	-	-	-		3,941	-	-	100.00% 100.00%
F16024 - CC Domrmitory Fire Alarm Devices		-	4,911	-	-	-	4,911	4,911	-		
F16034 - CC Central Ballroom Storage	3,481	-	3,481	-	-	-	3,481	3,481	-	-	100.00%
F16037 - CC C3.150/152 Renovation	350		350	-	-	-	350	350	-	-	100.00%
F16039 - NC Baseball Field Bldg Roof	2,725	40,184	42,909	-	-	-	42,909	42,909	-	-	100.00%
F16050 - CC IT Relocation C1.116-117	12,596		12,596	-	-	-	12,596	12,596	-	-	100.00%
F15058 - NC N8.122/126 Wall Removal	9,593	(9,293)	300	-	-		300	300	-	-	100.00%
F15076 - NC Admin Suite N-7.228	55,839	(1,431)	54,408	-	-	28,937	25,471	54,408	-	-	100.00%
F15079 - NC Utilities Tunnel Condition	25,270	-	25,270	-	-	6,680	18,590	25,270	-	-	100.00%
F15097 - NC Energy Savings Project	43,226	(841)	42,385	-	-	42,289	96	42,385	-	-	100.00%
F16007 - NC N-1 Lamp Replacement	56,040	-	56,040	-	-	=	56,040	56,040	-	-	100.00%
F16014 - NC N10.161 & 137 Reno	16,166	-	16,166	-	-	-	16,166	16,166	-	-	100.00%
F16057 - NC Life Cycle Furniture VI	48,607	-	48,607	-	-	-	48,607	48,607	-	-	100.00%
F16072 - NC Door Jamb Column Refinish	10,400	-	10,400	-	-	-	10,400	10,400	-	-	100.00%
F15068 - SC Multi Purpose Gallery	7,910	73,921	81,831	-	-	3,955	77,876	81,831	-	-	100.00%
F16003 - SC - Other Projects	5,000	1,446	6,446	-	-	-	6,446	6,446	-	-	100.00%
F16018 - SC S Press Box	4,500	(1,515)	2,985	-	-	-	2,985	2,985	-	-	100.00%
F16026 - SC Renovate S8.1097	19,265	-	19,265	-	-	-	19,265	19,265	-	-	100.00%
F16027 - SC Renovate S7.222	6,820	-	6,820	-	-	-	6,820	6,820	-	-	100.00%
F16028 - SC Renovate S8.2122	5,260	-	5,260	-	-	-	5,260	5,260	-	-	100.00%
F16036 - SC Wastewater Study	6,000	(19)	5,981	-	-	-	5,981	5,981	-	-	100.00%
F16043 - SC FFE S8.2006	3,747	-	3,747	-	-	-	3,747	3,747	-	-	100.00%
F16044 - SC FFE S8.2008	3,563	-	3,563	-	-	-	3,563	3,563	-	-	100.00%
F16045 - SC FFE S8.2010	11,618	-	11,618	-	-	-	11,618	11,618	-	-	100.00%
F16046 - SC Tier 1 S8.2022	11,173	-	11,173	-	-	-	11,173	11,173	-	-	100.00%
F16091 - SC Tier 1 S9.260	1,466	-	1,466	-	-	-	1,466	1,466	-	-	100.00%
F13042 - Dist Admin Campus Master Plan	1,730,000	2,629,585	4,359,585	-	-	4,357,350	2,235	4,359,585	4,359,585	-	100.00%
F15071 - Dist Generation Park Analysis Update	9,170	7,870	17,040	-	-	7,115	9,925	17,040		-	100.00%
F15074 - Dist Building Envelop Standard	9,800	-	9.800	-	-	4,900	4.900	9.800	-	-	100.00%
F15086 - Dist Admin West Lights	104,716	3.940	108,656	-	-	27,164	81,492	108,656	-	-	100.00%
F15092 - Dist A1- 211 Workstation	9,600	(171)	9,429	-	-	2,807	6,622	9,429	-	-	100.00%
F15093 - Dist SBCD Office Renovation	6,265	154	6,419	-	_	5,858	561	6.419	-	_	100.00%
F15096 - Dist Office-CIO	42,410	(5,266)	37,144	-	- 1		37,144	37,144	-	-	100.00%
F16023 - Dist Audit Sound Attenuation	7.679	11,291	18.970	_	_	_	18,970	18.970	-	_	100.00%
F16032 - Dist ITS RFS	8.074	,	8.074		_	-	8.074	8.074	_	_	100.00%
F16038 - Dist A1.200B Renovation	7.032		7.032		-	-	7.032	7.032		-	100.00%
F16047 - Dist Marketing Furniture	9.345		9.345		-	-	9.345	9.345		-	100.00%
F16061 - Dist Demo Bldg Simulator Classrooms	20.549		20.549		-	-	20.549	20.549		-	100.00%
F16062 - Dist Sound Masking A1.212	2,308		2,308		-	-	2,308	2,308	- 1		100.00%
F16063 - Dist - Conference Table for A2.110	2,500	-	2,500	-	- 1		2,500	2,500	_	-	100.00%
F16073 - Dist A1 &A2 Window Film and Tinting	12,705	-	12.705		-	-	12,705	12,705	-	-	100.00%
Sub-total	2,615,010	2,772,663	5,387,673	-	-	4,554,799	832,874	5,387,673	4,359,585	-	100.00%
TOTALS	3,233,473	3.079.542	6,313,015	-	425.697	4,554,799	1,317,958	5,387,673	4,359,585	11.141	99.82%
TOTALS	3,233,473	3,079,542	6,313,015	-	425,697	4,558,219	1,317,958	5,876,177	4,587,689	11,141	99.82%

2008 (Capital Impre	ovement Pro	gram					
	As of July	31, 2016						
Project Central	Base Budget	Budget Adjustments	Current Budget	Executed Change Orders	Encumbered Funds	YTD Expenditures	Remaining Balance	Percent of Budget Encumbered/ Expensed
1203 - CC Anders Gym	10,398,474	(9,210,501)	1,187,973	-	-	109,723	1,078,250	9.24%
1102 - CC In-Fill	47,572	1,197,962	1,245,534	-	-	1,196,079	49,456	96.03%
1909- CC Petrochem/Vo Tech Building		2,169,015	2,169,015	-	1,474,030	461,485	233,500	89.23%
Sub-total	10,446,046	(5,843,523)	4,602,523	-	1,474,030	1,767,287	1,361,206	70.42%
North	4.040.000	(4.004.454)	500 540	ı		10.01=	540.005	0.070/
2202 - NC Nichols Gym 2102 - NC In-Fill	4,949,996	(4,381,454)	568,542 926,264	-	864	18,617	549,925	3.27% 92.82%
2102 - NC III-FIII 2612 - NC Plant Chiller	23,086 14,225	903,178 1,626,427	1,640,652		5,540	858,896 6,185	66,504 1,628,927	92.82%
2601 - NC Baseball Batting and Pitching	475,965	76,566	552.531		234.702	303.672	14,157	97.44%
Sub-total	5,463,272	(1,775,283)	3,687,989	-	241,106	1,187,371	2,259,513	38.73%
South	.,,_/_	(,,,)	,,,,,,,,,,,,,,,,,,,,,,,,,,,,,,,,,,,,,,,		,	,,,,,,,,,,,,,,,,,,,,,,,,,,,,,,,,,,,,,,,	,,	22370
3202 - SC Smallwood Gym	6,919,331	(6,350,774)	568,557	-	-	18,557	550,000	3.26%
3102 - SC In-Fill	23,086	1,324,393	1,347,479	-	625	970,387	376,468	72.06%
3601 - SC Softball Press Box	26,500	18,500	45,000	-	6,579	18,465	19,956	55.65%
Sub-total	6,968,917	(5,007,880)	1,961,037	-	7,204	1,007,408	946,424	51.74%
District	200 000		000 000	l		400.044	4.050	00.470/
6601 - Generation Park Program Management- 720100	200,000	1,202,954	200,000 1,202,954	-	75,294	198,344 575,717	1,656 551,944	99.17% 54.12%
Contingency -726800	18,771,212	(12,144,271)	6,626,941	_	15,294	373,717	6,626,941	34.1270
Sub-total	18,971,212	(10,941,317)	8,029,895	-	75,294	774,061	7,180,540	10.58%
Cup term	10,071,212	(10,041,011)	0,020,000		70,201	774,001	7,100,040	10.0070
Projects Substantially Complete								
2201 - NC Lehr Library	2,022,600	12,026,576	14,049,176	-	123,866	13,341,010	584,299	95.84%
6803 - Maritime Training Facility	18,000,000	8,433,236	26,433,236	-	202,900	25,557,581	672,755	97.45%
1828/2814/3817 - D DDC Network	2,190,750	494,572	2,685,322	-	-	2,506,789	178,533	93.35%
Sub-total Sub-total	22,213,350	20,954,384	43,167,734	-	326,766	41,405,380	1,435,587	96.67%
Projects Closed	0.774.050	4 005 000	4 470 470	1		4 470 470		400.000/
1001 - CC Primary Service Retrofit 1109 - CC Maintenance & Police Bldg	2,774,950 3,560,360	1,695,228 2,702,048	4,470,178 6,262,408	-	-	4,470,178 6,262,408	-	100.00% 100.00%
1202 - CC Davis Library	8,418,096	(155,756)	8,262,340	_		8,262,340		100.00%
1217 - CC Transportation Center Buildout	0,410,030	1,039,383	1,039,383	_	-	1,039,383		100.00%
1301 - CC Building 31 Renovation	-	497.887	497,887	_	-	497.887	_	100.00%
1817 - CC Transportation Center	17,333,267	2,998,752	20,332,019	(137,768)	1	20,332,019	-	100.00%
1818 - CC Industrial Tech Buildings	7,758,416	(3,727,679)	4,030,737	-	-	4,030,737	-	100.00%
1820 - CC Paving & Drainage	10,490,274	(913,895)	9,576,379	(207,575)	•	9,576,379	-	100.00%
1821 - CC Allied Health Addition	10,568,880	1,189,925	11,758,805	296,549	-	11,758,805	-	100.00%
1908 - CC Science Building	35,752,627	(148,641)	35,603,986	-	-	35,603,986	-	100.00%
2401 - NC Outdoor Lighting	13,472	785 (792,067)	14,257	-	-	14,257	-	100.00%
2402 - NC MET Infrastructure N Library 2901 - NC Paving & Drainage	851,510 3,142,449	(435,395)	59,443 2,707,054	(15,714)	-	59,443 2,707,054	-	100.00% 100.00%
2903 - NC Student Success Center	11,093,580	801,084	11,894,664	(499,063)		11,894,664		100.00%
2906 - NC Science & Allied Health	42,240,000	(6,014,982)	36,225,018	(-100,000)	-	36,225,018	<u> </u>	100.00%
3201 - SC Parker Williams Library	2,449,600	369,372	2,818,972	-	-	2,818,972	-	100.00%
3401 - SC Traffic Signal Relocation	75,988	(25,773)	50,215	-	-	50,215	-	100.00%
3402 - SC Water and Electrical Upgrade	29,305	(5,044)	24,261		-	24,261	-	100.00%
3903 - SC Student Success Center	8,220,000	2,074,228	10,294,228	109,650	-	10,294,228	-	100.00%
3905/3911 - SC Paving & Drainage	2,747,068	7,891,993	10,639,061	-	-	10,639,061	-	100.00%
3906 - SC Mechanical Upgrades	1,252,855	(558,604)	694,251	(19,524)	-	694,251	-	100.00%
3907 - SC MEP Infrastructure	4,381,500	283,388	4,664,888	-	-	4,664,888	-	100.00%
*3908 - SC Primary Service at New Site 3909 - SC Science & Allied Health	809,625 53,868,525	(809,625)	47,617,145	-	-	47,617,145	-	100.00%
6003 - D Graphics	900,000	(6,251,379) 724,824	1,624,824	-	-	1,624,824	-	100.00%
6902 - D Campus Mechanical Upgrades	1,869,857	518,564	2,388,421	(3,767)		2,388,421		100.00%
6007 - D Furniture Consultant	335,000	(335,000)	2,000,421	(5,767)	-	2,000,421	-	100.0070
Sub-total	230,937,204	2,613,620	233,550,823	(477,212)	_	233,550,823	_	100.00%
TOTALS			295,000,000	(477,212)	2,124,400	279,692,331	13,183,270	95.53%

*Funds reallocated to other projects.		
Fiscal Year 2008 CIP Expenditure	136,403	
Fiscal Year 2009 CIP Expenditure	3,442,083	
Fiscal Year 2010 CIP Expenditure	24,831,811	
Fiscal Year 2011 CIP Expenditure	64,513,921	
Fiscal Year 2012 CIP Expenditure	89,492,069	
Fiscal Year 2013 CIP Expenditure	41,378,480	
Fiscal Year 2014 CIP Expenditure	17,693,910	
Fiscal Year 2015 CIP Expenditure	26,723,926	
Fiscal Year 2016 CIP Expenditure	11,479,728	
Total CIP Expenditure	279,692,331	

2015 Revenue Bond								
				As of July 31, 2016				
Project	Base Budget	Budget Adjustments	Current Budget	Executed Change Orders	Encumbered Funds	YTD Expenditures	Remaining Balance	Percent of Budget Encumbered/Expensed
North - CIT								
North CIT - 904605-722909	47,591,645	-	47,591,645	-	22,441,878	16,982,578	8,167,189	82.84%
Contingency (726900)	2,408,355	-	2,408,355	-	-		2,408,355	-
Sub-total	50,000,000	-	50,000,000		22,441,878	16,982,578	10,575,544	78.85%

2015 Bond - San Jac Tomorrow Capital Improvement Program								
July 31, 2016								
Project	Base Budget	Budget Adjustments	Current Budget	Executed Change Orders	Encumbered Funds	YTD Expenditures	Remaining Balance	Percent of Budget Encumbered/ Expensed
Central	52,450,000		52,450,000		10,120	42.000	52,396,000	0.400/
1601 - CC Petro-Chemical Center 1602 - CC Welcome Center	16,600,000	-	16,600,000	-	89,950	43,880	16,510,050	0.10%
1603 - CC Class Room Building	47,155,000	-	47,155,000	-	70,950	-	47,084,050	-
1604 - CC Central Data Closets	2.444.000	-	2.444.000	-	70,950	-	2.444.000	-
1605 - CC Central Access Security	1,852,000	-	1,852,000		-		1,852,000	-
1606 - CC Frels Demo	1,153,000	-	1,153,000				1,153,000	-
1607 - CC Preis Defilo 1607 - CC Davison Building Reno	14,970,000	-	14,970,000	-	-	-	14,970,000	-
1608 - CC McCollum Center Reno	24,685,000	-	24,685,000			-	24,685,000	_
1609 - CC McCollum North Reno	2,535,000		2,535,000				2,535,000	_
1610 - CC Ball Demo	1,725,000	_	1,725,000	_	_	_	1,725,000	_
1611 - CC Anderson Demo	2,654,000		2,654,000				2,654,000	
1612 - CC Stadium and Track Demo	174,000	_	174.000		_		174,000	
1613 - CC Central DDC Network	1,160,000		1,160,000		-		1,160,000	_
1614 - CC Central Plant Upgrades	1.160.000	-	1,160,000	-	-	-	1,160,000	_
Sub-total	170,717,000	-	170,717,000	-	171,020	43,880	170,502,100	0.13%
North	,,		,,		,	,	,,	
2601 - NC Cosmetology/Culinary Center	22,845,000	-	22,845,000	-	84,000	_	22,761,000	-
2602 - NC North Data Closets	915,000	-	915,000	-	-	-	915,000	-
2603 - NC Chiller Plant Replacement	1,450,000	-	1,450,000	1	1	-	1,450,000	-
2604 - NC Lehr Library Demo	650,000	-	650,000	-	1	-	650,000	-
2605 - NC North Access/Security	877,000	-	877,000	1	1	-	877,000	-
2606 - NC Wheeler Reno	14,300,000	-	14,300,000	-	1	-	14,300,000	-
2607 - NC Brightwell Reno	6,628,000	-	6,628,000	-	-	-	6,628,000	-
2608 - NC Spencer Reno	13,000,000	-	13,000,000	-	-	-	13,000,000	-
2609 - NC North DDC Network	580,000	-	580,000	-	-	-	580,000	-
2610 - NC Underground Utility Tunnel	11,600,000	-	11,600,000	-	-	-	11,600,000	-
2611 - NC 24 Acres Wetlands Mitigation	2,000,000	-	2,000,000	-	-	-	2,000,000	-
2612 - NC Uvalde Expansion	5,000,000	-	5,000,000	-	-	-	5,000,000	-
Sub-total	79,845,000	•	79,845,000	1	84,000	•	79,761,000	-
South								
3601 - SC Engineering/Technology Center	28,400,000	-	28,400,000	1	110,000	1	28,290,000	0.39%
3602 - SC Cosmetology Center	16,213,000	-	16,213,000	-	369,900	-	15,843,100	-
3603 - SC Longenecker Reno	22,555,000	-	22,555,000	-	-	-	22,555,000	-
3604 - SC South Data Closets	765,000	-	765,000	-	-	-	765,000	-
3605 - SC South Primary electrical Upgrade	5,800,000	-	5,800,000	-	ı	-	5,800,000	-
3606 - SC South Access/ Security	599,000	-	599,000	-	-	-	599,000	-
3607 - SC South HW/CW Relocation	10,266,000	-	10,266,000	-	-	-	10,266,000	-
3608 - SC South Sanitary Sewer Rehabilitation	1,160,000	-	1,160,000	-	-	-	1,160,000	-

3609 - SC Fire House Expansion	5,585,000	-	5,585,000	-	-	-	5,585,000	-
3610 - SC Jones Reno	13,803,000	-	13,803,000	-	-	-	13,803,000	-
3611 - SC Bruce Student Center Reno	10,400,000	-	10,400,000	-	-	-	10,400,000	-
3612 - SC Auto Body Demo	312,000	-	312,000	-	-	1	312,000	-
3613 - SC South DDC Network	580,000	-	580,000	-	-	1	580,000	-
Sub-total	116,438,000	-	116,438,000	-	479,900	-	115,958,100	0.41%
Maritime								
6603 - MC Maritime Expansion	28,000,000	-	28,000,000	-	-	1	28,000,000	-
Sub-total	28,000,000	-	28,000,000	•		ı	28,000,000	-
Admin								
6602 - College Development	30,000,000	-	30,000,000	-	-		30,000,000	-
TOTALS	425,000,000	-	425,000,000	-	734,920	43,880	424,221,200	0.18%

Fiscal Year 2016 CIP Expenditure 43,880

Total CIP Expenditure 43,880

2008 Bond Program **Master Schedule** ID Task Name Start Finish 2008 2011 2012 2013 2016 2017 2009 2010 2014 2015 Qtr 2|Qtr 3|Qtr 4|Qtr 1|Qtr 2|Qtr 3|Qtr 4|Qtr 4|Qtr 1|Qtr 2|Qtr 3|Qtr 4|Qtr 4| 1 Central Campus Wed 6/4/08 Fri 3/9/18 1820 - Paving & Drainage Mon 12/1/08 Tue 11/1/11 1817 - Transportation Center Wed 6/4/08 Thu 7/26/12 15 1818 - Industrial Technology II Mon 2/1/10 Fri 6/7/13 25 1109 - Maintenance/Police Mon 6/6/11 Fri 10/10/14 39 1301 - Building 31 Mon 6/6/11 Fri 6/6/14 53 1821 - Allied Health Sun 3/1/09 Wed 10/31/12 67 1908 - Science Building Wed 7/1/09 Fri 6/20/14 84 1001 - Primary Service Retrofit Mon 10/18/10 Fri 6/26/15 94 1202 - Davis Library Mon 1/9/12 Mon 4/20/15 108 1203 - Anders Gym Mon 9/21/15 Fri 3/9/18 121 North Campus Sun 6/1/08 Fri 5/11/18 122 2901 - Pavement & Drainage Sun 6/1/08 Tue 1/25/11 128 Mon 2/2/09 2903 - Student Success Center Fri 1/4/13 142 2906 - Science & Allied Health Wed 7/1/09 Mon 12/2/13 156 2201 - Lehr Library Mon 6/3/13 Fri 11/25/16 170 2202 - Nichols Gym Mon 9/21/15 Fri 5/11/18 184 South Campus Thu 1/1/09 Fri 5/11/18 185 3903 - Student Success Center Mon 2/2/09 Fri 3/1/13 199 3905 - Paving & Drainage Sun 3/1/09 Fri 4/19/13 212 3906 - Mechanical Upgrades Thu 1/1/09 Wed 10/26/11 218 3907 - MEP Infrastructure Mon 3/1/10 Thu 5/2/13 224 3909 - Science & Allied Health Mon 6/29/09 Thu 6/5/14 3201 - Parker Williams Library 238 Mon 1/9/12 Mon 3/2/15 252 3202 - Smallwood Gym Mon 9/21/15 Fri 5/11/18 266 District Fri 8/1/08 Mon 8/22/16 267 Graphics Mon 11/30/09 Fri 12/16/11 271 Thu 1/1/09 Fri 11/21/14 **DDC Network** 274 6902 - Campus Mechanical Upgrades Fri 8/1/08 Fri 6/10/11 280 6803 - Maritime Center Mon 10/12/09 Mon 8/22/16

The Chancellor recommends that the Board of Trustees approve an amendment to the 2016-2017 budget for restricted revenue and expenses related to grants.

BACKGROUND

Federal, state, and local grants may require amendments for receipt of newly awarded grants or changes to existing grants. These amendments should be processed in a timely manner in order to provide the access to funding to meet the objectives set forth within the grant requirements. This budget amendment request includes the additions to restricted revenues and restricted expenses as a result of new awards and changes to existing grants received during the month of August 2016.

IMPACT OF THIS ACTION

Approval of the budget amendment will allow the College's staff to implement the programs in accordance with the requirements of funded award amounts.

BUDGET INFORMATION (INCLUDING ANY STAFFING IMPLICATIONS)

Restricted revenues and restricted expenses will each be increased by \$3,220,816, so the net impact on the College budget is zero.

MONITORING AND REPORTING TIMELINE

The Office of Grants Management provides continuous monitoring of grant operations, which are included in the annual financial report to the Board of Trustees.

ATTACHMENTS

Attachment 1- Budget Amendments-09-13-16 Attachment 2- Grant Detail-09-13-16

RESOURCE PERSONNEL

Chet Lewis 281-998-6306 chet.lewis@sjcd.edu
Michael Lee Moore 281-998-6162 michael.moore@sjcd.edu

SAN JACINTO COLLEGE DISTRICT Federal, State, and Local Grant Amendments September 13, 2016

					Amount Debit
	Fund	Org.	Account	Prog.	(Credit)
U.S. Department of Health and Human Service	es - Health Caree	r Pathways Par	tnership		
(Incremental Funding Year 2)			<u> </u>		
Federal Grant Revenue	539324	56700	554100	110000	(1,680,886)
Non-Instructional Labor - Staff	539324	56700	612000	460961	259,504
Benefits	539324	56700	650000	460961	78,532
Computer Supplies-Desktops/Laptops	539324	56700	711311	460961	2,900
Operating Supplies - Consumable	539324	56700	711410	460961	8,951
Conference Travel	539324	56700	721000	460961	9,840
Travel/Mileage/Tolls	539324	56700	721110	460961	7,054
Contr Sves - Instr Outside Provider	539324	56700	731110	460961	415,065
Contractual Svcs - Advertising	539324	56700	731355	460961	5,000
Contractual - SJCCD Indirect costs	539324	56700	731500	620909	123,721
Contractual - Sub-recipient expenses	539324	56700	731550	465853	244,905
S/A - Departmental Scholarships	539324	56700	751009	520235	525,414
5/11 Departmental Scholarships	337321	30700	751007	320233	323,111
U.S. Department of Education / Texas Workfo	orce Commission	/ Houston-Gal	veston Area Cou	ncil –	
Texas Adult Education and Literacy Program					
Federal Grant Revenue	538430	56700	554100	110000	(581,750)
Non-Instructional Labor - Staff	538430	56700	612000	460911	160,050
Instructional - Adjunct	538430	56700	621100	460911	180,000
Benefits	538430	56700	650000	460911	62,330
Instructional Supplies - Consumable	538430	56700	711110	460911	41,028
Lab-Comp Sup-Software/Lic/Maint Agr	538430	56700	711233	460911	21,432
Computer Supplies-Desktops/Laptops	538430	56700	711321	490611	30,015
Operating Supplies - Consumable	538430	56700	711410	460911	3,007
Conference Travel	538430	56700	721000	460911	9,000
Travel/Mileage/Tolls	538430	56700	721110	460911	1,000
Contr Svcs - Instr Testing	538430	56700	731130	460911	7,800
Contractual Svcs - Printing	538430	56700	731330	460911	2,245
Contractual - SJCCD Indirect costs	538430	56700	731500	620909	43,093
S/A - Departmental Scholarships	538430	56700	751009	520235	20,750
5/11 Departmental Senotaismps	230130	30700	751005	320233	20,730
U.S. Department of Education TRiO grant Pro	oram - Unward F	Bound Program	IV (Incrementa	l Funding Year	5)
Federal Grant Revenue	538411	56700	554100	110000	(317,056)
Non-Instr Labor - Administrative	538411	56700	611000	460913	83,477
Non-Instr Labor - Staff	538411	56700	612000	460913	103,265
PT - Institutional	538411	56700	614100	460913	23,434
Stipends - Bilingual	538411	56700	614320	460913	1,800
Benefits	538411	56700	650000	460913	52,929
Supplies	538411	56700	711000	460913	4,874
Travel	538411	56700	721000	460913	9,820
Contracted Services	538411	56700	731000	460913	1,575
Contract Sycs-Indirect Cost/Grants	538411	56700	731000	620909	24,626
Insurance - Student	538411	56700	731300	460913	350
Student Aid	538411	56700	751000		
Student Alu	J30411	20700	/31000	520235	10,906

\$

U.S. Department of Education - Upward Bou	nd Math & Science	ce Program II (I	ncremental Fund	ding Year 5)		
Federal Grant Revenue	538412	56700	554100	110000	(270,374)	
Non-Instr Labor - Staff	538412	56700	612000	460926	88,000	
PT - Institutional	538412	56700	614360	460926	44,000	
Benefits	538412	56700	650000	460926	26,000	
Supplies	538412	56700	711000	460926	9,000	
Staff Travel	538412	56700	721210	460926	3,000	
Student Travel	538412	56700	721310	460926	57,275	
Contracted Services	538412	56700	731340	460926	3,000	
Indirect Costs	538412	56700	731500	620909	21,000	
S/A Departmental Scholarships T&F	538412	56700	751009	520235	18,400	
Cell Phones	538412	56700	761520	460926	699	
Texas Higher Education Coordinating Board - 2016-2018 Comprehensive College Readiness and Success Models (CRSM) for 60x30TX (New Grant)						
State Grant Revenue	555036	56700	554200	110000	(370,750)	
Non-Instr Labor - Staff	555036	56700	612000	460926	47,015	
PT - Institutional	555036	56700	614360	460926	187,200	
Benefits	555036	56700	650000	460926	20,080	

Net Increase (Decrease) \$ -

56700

56700

56700

56700

711000

721210

731110

731120

460926

460926

460926

460926

10,000

11,060

47,395

48,000

555036

555036

555036

555036

Note: Credits to revenues are increases and credits to expenses are decreases. Conversely, debits to revenue are decreases and debits to expenses are increases.

New Grant and Additional Funding Summary by Agency:

Supplies

Staff Travel

Contr Svcs - Outside Provider

Contr Svcs - Instr Prof Development

U.S. Department of Health and Human Services	\$ 1,680,886
U.S. Department of Education	1,169,180
Texas Higher Education Coordinating Board	370,750
	\$ 3,220,816

<u>U.S. Department of Health and Human Services - Health Career Pathways Partnership</u> (Incremental Funding Year 2)

The program, Health Careers Pathways Partnership, is a joint venture between San Jacinto Community College District, the Neighborhood Centers, Inc., and Harris Health Systems. The goals are 1) to train 1,250 individuals on government assistance and other low-income recipients in basic skills in various healthcare careers and workplace readiness, 2) to provide services to support participants to reach their educational goals and find jobs, and 3) to provide healthcare professions pathways that offer nuanced educational methods which provide the skills that employers value, and credit or non-credit alternatives to meet participants' educational goals. This is the second year installment of a five-year grant. Future installments are contingent upon performance. The total budget for the five-year period is \$8,715,796.

<u>U.S. Department of Education / Texas Workforce Commission / Houston-Galveston Area</u> Council – Texas Adult Education and Literacy Program (New Grant)

Nine service providers combined, including San Jacinto College, Texas Workforce Commission, and the Houston-Galveston Area Council, all have a successful history of providing effective adult education programs in the different areas which are effected by the grant. Some of these institutions provide Adult Basic Education, Adult Secondary Education, English Literature and Civics programs. Some work with Corrections and Temporary Assistance for Needy Families. All partners promote English as a Second Language and encourage General Educational Development testing preparation. The partners will work together to support families and increase job-readiness through literacy, while recognizing the different hurdles individual families face.

<u>U.S. Department of Education TRiO grant Program - Upward Bound Program IV (Incremental Funding Year 5)</u>

The regular Upward Bound grant provides fundamental support to participants in their preparation for college entrance. The program provides opportunities for participants to succeed in their precollege performance and ultimately in their higher education pursuits. Upward Bound serves high school students from low-income families, and high school students from families in which neither parent holds a bachelor's degree. The goal of Upward Bound is to increase the rate at which participants complete secondary education and enroll in and graduate from institutions of postsecondary education.

<u>U.S. Department of Education - Upward Bound Math & Science Program II (Incremental Funding Year 5)</u>

The Upward Bound Math and Science program is designed to strengthen the math and science skills of participating students. The goal of the program is to help students recognize and develop their potential to excel in math and science and to encourage them to pursue postsecondary degrees in math and science, and ultimately careers in a math or science profession. Program services include: summer programs with intensive math and science training; year-round counseling and advisement; exposure to university faculty members who conduct research in mathematics and the sciences; computer training; and participant-lead scientific research under the guidance of faculty members or graduate students, who are serving as mentors.

<u>Texas Higher Education Coordinating Board - 2016-2018 Comprehensive College Readiness and Success Models (CRSM) for 60x30TX (New Grant)</u>

The purpose of the Comprehensive College Readiness and Success Models for the 60x30TX (CRSM) is to award grants that support scaling and enhancing comprehensive strategies and activities to accomplish the priorities of the agency for achieving the goals and targets of the new higher education strategic plan, 60x30TX. The 60x30 goal is for at least 60 percent of Texans ages 25-34 to have a certificate or degree by 2030. San Jacinto College received funding because of its experience with acceleration models in developmental education and a plan to scale and enhance the model to benefit more students.

Action Item "X"
Regular Board Meeting September 13, 2016
Consideration of Policy 2-19: Policy Regarding
Electioneering – First Reading (Information Only)

ADMINISTRATION RECOMMENDATION/REPORT

The administration recommends that the Board of Trustees approve Policy 2-19: Policy on Electioneering. The Board of Trustees will not vote on this item but is creating awareness that the policy is being considered and input is being gathered.

BACKGROUND

The priority use of the College's facilities is primarily focused on educational purposes and student related services. The College has facilities that are sometimes requested to be used as polling locations in local, state, and national elections. To properly manage the requests for polling locations, it is prudent to establish a Board approved policy and related procedures to govern the requests and permitted uses.

IMPACT OF THIS ACTION

To establish Board policy and procedures to govern the use of College facilities for the purpose of election activities.

BUDGET INFORMATION (INCLUDING ANY STAFFING IMPLICATIONS)

None anticipated.

MONITORING AND REPORTING TIMELINE

The policy and related procedures will be circulated beginning from September 9 to September 28, 2016, to the College community for comments and concerns according to the policies workflow process. The policy including potential modifications that arise from the input process will be presented to the Board of Trustees through the second reading which is anticipated on October 10, 2016. Procedures are not approved by the Board but are included for informational purposes.

Upon approval, the College's Election Administrator will assume immediate responsibility for monitoring any future use of facilities for election purposes relating to this policy or related procedures.

ATTACHMENTS

Attachment 1 - Proposed Policy on Electioneering Attachment 2 - Proposed Electioneering Procedures

RESOURCE PERSONNEL

Chet Lewis 281-998-6306 brenda.hellyer@sjcd.edu Ginger Lambert 281-998-6183 ginger.lambert@sjcd.edu

SAN JACINTO COLLEGE

BOARD OF TRUSTEES POLICIES

Fiscal Affairs - Facilities Services

Policy 2-19: Policy on Electioneering

1. INTRODUCTION

The facilities of San Jacinto Community College District exist to serve college purposes, including, but not limited to providing educational programs and services to students. These College purposes have priority over any other use of College facilities.

2. **DEFINITION**

The College may make its facilities available for use as a polling place in any election that covers territory in which the facilities are located. If more than one authority requests the use of the facility for the same day and simultaneous use is impractical, the College shall determine which authority may use the building.

3. GENERAL POLICY

The Board of Trustees authorizes the Chancellor to develop and implement electioneering procedures in accordance with the College's policies and standards.

Policy #:	2-19
Policy Name:	Policy on Electioneering
Pages:	1
Adopted Date:	Anticipated on October 10, 2016
Revision/Reviewed Date:	September 13, 2016
Effective Date:	
Associated Procedure:	2-19-a

SAN JACINTO COLLEGE

PROCEDURES

Fiscal Affairs - Facilities Services

2-19-a Procedures on Electioneering

1. Introduction

The Board of Trustees authorizes the Chancellor to develop and implement electioneering procedures in accordance with the College's policies and standards.

2. Procedure

Regulations for Campaign Signage and Electioneering on College Property:

- Each candidate will be allowed 2 (two) signs.
- Campaign signs shall have back-to-back (two-sided) copy only (no three-dimensional, multiple-faced signs), shall not exceed four-square feet in size, with no dimensions greater than two feet, and shall not be displayed at a height greater than three feet above ground level measured from the top of the sign to the ground.
- Campaign signs may be displayed only by attachment to the ground; no signs may be attached to light poles, telephone poles, fences, pylons, fire hydrants, trees, other signs, or any other fixture or structure.
- Campaign signs must be placed in a manner that does not impair or impede in any way
 the use of parking lots, streets, roadways, driveways, sidewalks, walking paths, fire
 hydrants, or other similar conveyances or structures by the motoring public, pedestrians,
 or college students or employees. Signs must not be placed in any part of any driveway
 or parking space at a polling location.
- Campaign signs may not be placed closer to a polling location than the electioneering marker.
- Vehicles bearing campaign signs larger than a bumper sticker are prohibited from
 parking in the college parking lots serving polling location unless campaign supplies are
 in the process of being loaded or unloaded. Parking is scarce at polling locations so
 occupation of parking spaces by vehicles for the purpose of advertising, political or
 otherwise, will not be tolerated; such vehicles will be towed at the owner's expense.
- Canopies and oversized umbrellas (such as beach and patio umbrellas) are not allowed, except in a college approved designated location.
- Tables, chairs, and other such items and equipment must not impair or impede in any
 way the use of parking lots, streets, roadways, driveways, sidewalks, walking paths, fire
 hydrants, or other similar conveyances or structures by the motoring public, pedestrians,
 or college students and employees.

- Campaign signs may not be placed adjacent to early voting locations prior to the beginning of early voting for elections and runoff elections.
- Campaign signs must be removed by 6:00 a.m. the day following the last day of early voting.
- Campaign signs that are deemed to be a hazardous obstruction to traffic as determined by the Harris County Election Judge or San Jacinto College will be removed immediately.
- Campaign signs should be secured to prevent becoming flying objects in heavy winds/breeze. Loose signs will be removed.
- Candidates or representatives must remain in the designated area only when engaged in campaigning activities.
- Candidates or representatives must not impair or impede in any way the use of parking lots, streets, roadways, driveways, sidewalks, or walking paths.
- Each candidate or candidate's representative will be allowed one warning in regard to the above listed regulations. Upon a second offense, the candidate or candidate's representative will be asked to vacate the premises along with promotional posters.

Procedure #:	2-19-a
Procedure Name:	Procedures on Electioneering
Pages:	2
Adopted Date:	Anticipated on October 10, 2016
Revision/Reviewed Date:	September 13, 2016
Effective Date:	
Associated Policy:	Policy 2-19

SAN JACINTO COMMUNITY COLLEGE DISTRICT PURCHASE RECAP SEPTEMBER 12, 2016

I. EQUIPMENT, SUPPLIES & SERVICES BIDS	
i. EQUITIVE 11, SOIT ETES & SERVICES BIDS	

[.	EQUIPMENT, SUPPLIES & SERVICES BIDS	
	RFQ # 16-32	
	Design Services -Petrochemical Process Plant (pgs.2-4)	\$ -
I.	PURCHASE REQUESTS, SOLE SOURCE VENDORS, COOPERATIVES, AND CONTRACT RENEWALS	
	Purchase Request #1 -	
	Renovation of the Board Room at the College East Administration Building (pg. 5)	\$ 63,200
	Purchase Request #2 - Central Campus Surveying Services (pg. 6)	73,700
	Purchase Request #3 -	
	Training Equipment for North Campus Center for Industrial Technology (pg. 7)	82,392
	Purchase Request #4 Furniture for North Campus Center for Industrial Technology (pg. 8)	897,700
	Purchase Request #5	
	Method of Procurement for the South Campus Student Center Renovation (pgs.9-10)	700,000
	Purchase Request #6	
	Architect Services for South Campus Student Center Renovation (pgs.11-12)	-
	Purchase Request #7	
	Furniture for South Campus Student Center Renovation (pg. 13)	200,000
	Purchase Request #8 - North and South Campus Site Planning Services (pgs. 14-15)	147,000
	Purchase Request #9 - Sign Language Interpreting Services (pgs. 16-17)	208,000
	Purchase Request #10 - Aviation Program Instruction and Services (pgs. 18-19)	101,930
	TOTAL OF PURCHASE REQUESTS	\$2,473,922

The Chancellor recommends that the Board of Trustees authorize the Chancellor to negotiate and enter into a contract with Tellepsen Corporation to provide engineering design services for a petrochemical process training unit to be constructed at the College's Central Campus Center for Petrochemical, Energy, and Technology. The final contract and fees will be presented in the future to the Board for ratification.

BACKGROUND

A request for qualifications, Project Number 16-32 was issued to procure design services for a petrochemical process training unit. Four responses were received and evaluated by a team consisting of faculty and administration from the Petrochemical program at Central campus, as well as a representative from Facilities and industry experts. Interviews were conducted with representatives from the top three ranked firms with evaluation team consisting of representatives from industry as well as the College. Based on a cumulative score of both selection phases, Tellepsen Corporation was determined to be the most highly qualified firm to provide design services for this project.

IMPACT OF THIS ACTION

Approval of this request will engage the services of the engineering division of Tellepsen Corporation to design a state-of-the-art petrochemical process plant/lab training unit that will be constructed adjacent to the new Center for Petrochemical, Energy, and Technology. This educational facility which will include a mix of conference, classroom, administration, and high-bay lab/shop space for petrochemical and other associated programs. The plant will provide opportunities for training in a real-life, hands-on work environment.

BUDGET INFORMATION (INCLUDING ANY STAFFING IMPLICATIONS)

The current estimated construction expenditure for this project is \$5,000,000. The scope of the petrochemical process training unit is still being developed with College personnel and industry experts. The expenditure for design services associated with this project will be funded by the 2015 Bond Program.

MONITORING AND REPORTING TIMELINE

Design and construction of the new facility and process training unit will require approximately twenty-five (25) months. Design and construction will be monitored by the College's Facilities Services personnel and the Program Manager on the project.

Regular Board Meeting September 13, 2016 Consideration of Approval to Authorize the Chancellor to Negotiate and Award Contract for Design Services for Petrochemical Process Training Unit

ATTACHMENTS

Attachment 1 - Tabulation

Bryan Jones	281-998-6343	bryan.jones@sjcd.edu
Ann Kokx-Templet	281-998-6103	ann.kokx-templet@sjcd.edu

Project Name Project Number Design Services - Petrochemical Process Training Unit RFQ 16-32

Qualifications - 60 %

Stated Criteria	Points Available	S & B Infrastructure	Burrow Global	Tellepsen Corp.	BEI Engineers
Firm Qualifications and Experience	25	22.71	21.29	22.28	20.14
Qualifications of Personnel and Team	25	22.43	20.71	21.86	18.72
Project Approach, Methodology and Integration Strategy	25	22.00	20.29	21.86	18.14
Past Performance and References	25	19.09	16.14	20.90	11.43
	100	86.23	78.43	86.90	68.43
•			Raw S	cores	

Interviews - 40%

	Points Available	S & B Infrastructure	Burrow Global	Tellepsen Corp.
Interviews	100	76.00	79.81	87.00
		Ra	w Scores	

Final Ranking - Weighted Scores

Vendor Name	Total Score
Tellepsen Corp.	86.94
S&B Infrastructure	82.14
Burrow Global	78.98
BEI Engineers	-

The Chancellor recommends the Board of Trustees approve the Job Order Constructing (JOC) procurement method and contract for Construction Masters of Houston (CM-Hou) to renovate the Board Room and Auxiliary Board Room in the College Administration East Building.

BACKGROUND

The Board Room and Auxiliary Board Room have been in service in their current form for many years. The finishes are dated, worn, and damaged due to normal wear and tear. The proposed renovation would provide reconditioning and resurfacing to update these two spaces.

CMHou has a contract through Choice Partners cooperative contracts program to provide JOC services, Contract Number 15/041JN-04 and complies with the competitive procurement requirement in Section 44.031 of the Texas Education Code and Section 2269.401 of the Texas Government Code and is permitted through Section 791.001 of the Texas Government Code.

IMPACT OF THIS ACTION

Completion of the renovation in these two spaces will provide for a more functional meeting environment for Board meetings, employee training, conferences, and related College business.

BUDGET INFORMATION (INCLUDING ANY STAFFING IMPLICATIONS)

The construction expenditure with this project is \$63,200. The project will be funded by 2008 Bond funds.

MONITORING AND REPORTING TIMELINE

This project will require 60 days to complete following Notice to Proceed. This project will be managed by San Jacinto College Facilities Services personnel.

ATTACHMENTS

None

Bryan Jones	281-998-6343	Bryan.jones@sjcd.edu
Mike Harris	281-998-6134	Mike.harris@sjcd.edu
Ann Kokx-Templet	281-998-6103	Ann.kokxtemplet@sjcd.edu

The Chancellor recommends the Board of Trustees approve a contract with Brooks & Sparks, Inc. (Brooks & Sparks) for campus topographical surveying services at the Central Campus.

BACKGROUND

In order to proceed with design development of the Petrochemical, Energy, and Technology Center, a current topographical survey of the surrounding land and storm drainage features of the southwest quadrant of the campus is required. Without current knowledge of all the surface features, an effective storm water management plan cannot be completed. Also, understanding the elevations of the surrounding campus land (the current golf course) will be required for future development in order to design building foundations, vehicle parking and thoroughfare, and other surface features for flood protection purposes.

Surveying services are classified as professional services pursuant to Section 2254 of the Texas Government Code and are exempt from competitive bidding per Section 44.031(f) of the Texas Education Code.

IMPACT OF THIS ACTION

This survey will provide information necessary to design the project and obtain permits for construction. Without this information, authorities having jurisdiction will not issue building permits for the project. Additionally, the information is required to assure most efficient elevations of future building pads and to create effective storm water management channels and retention/detention features.

BUDGET INFORMATION (INCLUDING ANY STAFFING IMPLICATIONS)

The expenditure for this request is \$73,700. This expenditure is funded by the 2015 Bond program.

MONITORING AND REPORTING TIMELINE

All services are estimated to be completed within ninety (90) calendar days from notice to proceed with work. This project will be monitored by San Jacinto College Facilities Services personnel.

ATTACHMENTS

None

Bryan Jones	281-998-6343	Bryan.jones@sjcd.edu
Bill Dowell	281-998-6122	William.dowell@sjcd.edu
Ann Kokx-Templet	281-998-6103	Ann.kokxtemplet@sjcd.edu

The Chancellor recommends the Board of Trustees approve the purchase of training equipment from Lab Resources, Inc. for the Heating and Air-conditioning (HVAC) and Diesel departments at the College's North Campus Center for Industrial Technology (CIT).

BACKGROUND

The HVAC and Diesel programs are designed to teach entering workplace competencies in their respective fields. High quality trainers and simulators are used in these programs to increase the depth of students' experience and add essential hands-on training that helps students succeed in the current job market. This new equipment will be incorporated with existing equipment in the North CIT building.

Lab Resources, Inc. was awarded a contract through the Choice Partners Cooperative, contract number 13/062DG-29. This contract complies with the competitive procurement requirement in Section 44.031 of the Texas Education Code and is permitted through Section 791.001(g) of the Texas Government Code.

IMPACT OF THIS ACTION

This action will approve procurement of training equipment for the HVAC and Diesel programs. These trainers feature the latest training technology and will increase the equipment-to-student ratio to facilitate more hands-on training. Delivery of equipment is required by December 2016 to accommodate the start of classes in January 2017.

BUDGET INFORMATION (INCLUDING ANY STAFFING IMPLICATIONS)

The total expenditure is \$82,392 and will be funded by the 2015 Revenue Bond as part of the Center for Industrial Technology project.

MONITORING AND REPORTING TIMELINE

Equipment will be delivered by December 2016. This project will be monitored by San Jacinto College Facilities Services personnel.

ATTACHMENTS

None

Bryan Jones	281-998-6343	Bryan.jones@sjcd.edu
William Dowell	281-998-6122	William.dowell@sjcd.edu
Mike Harris	281-998-6134	Mike.harris@sjcd.edu
Angela Klaus	281-998-6327	Angela.klaus@sjcd.edu

The Chancellor recommends the Board of Trustees approve the purchase of furniture from Haworth, Furniture Marketing Group (FMG), and Facility Interiors for the College's North Campus Center for Industrial Technology (CIT).

BACKGROUND

In October 2014, the Board of Trustees awarded a contract for the construction of the new North CIT Building. The design has been completed and construction is near completion. The purchase of furniture for classrooms, labs, and office spaces is required to complete the project.

Haworth, FMG, and Facility Interiors were awarded contract through several cooperative agencies: U.S. Communities contract number 4400003402, National IPA contract number P10-004, and Choice Partners contract number 15/031CG-08 respectively. These contracts comply with the competitive procurement requirement in Section 44.031 of the Texas Education Code and is permitted through Section 791.001(g) of the Texas Government Code.

IMPACT OF THIS ACTION

This action will approve the procurement of furniture for the North CIT building specifically selected to meet the program's needs. The delivery and installation of furniture is needed by December 2016 to accommodate the beginning of classes in January 2017.

BUDGET INFORMATION (INCLUDING ANY STAFFING IMPLICATIONS)

The total expenditure is \$897,700 with the following breakdown per vendor: Haworth \$530,579, FMG \$47,856, and Facility Interiors \$319,265. Furniture purchases will be funded by the 2015 Revenue Bond program.

MONITORING AND REPORTING TIMELINE

Furniture will be received and installed by December 2016. This project will be monitored by San Jacinto College Facilities Services personnel.

ATTACHMENTS

None

Bryan Jones	281-998-6343	Bryan.jones@sjcd.edu
William Dowell	281-998-6122	William.dowell@sjcd.edu
Mike Harris	281-998-6134	Mike.harris@sjcd.edu
Angela Klaus	281-998-6327	Angela.klaus@sjcd.edu

Purchase Request #5
Regular Board Meeting September 13, 2016
Consideration of Approval of Method of Procurement for the
South Campus Student Center Renovation

ADMINISTRATION RECOMMENDATION/REPORT

The Chancellor recommends the Board of Trustees approve the Competitive Sealed Proposal (CSP) procurement methodology for the South Campus Student Center renovation project.

BACKGROUND

The South Campus Student Center has been designated for renovation with the 2015 Bond program. The proposed renovation will be carried out incrementally in phases, with the east half of the second floor and portions of the west side of the first floor as the initial phase in the building renovation project.

The groups identified for priority in occupying these renovated spaces are the Learning and Assessment, Student Services, and Registrar and Enrollment Management departments along with updates in some student areas. These organizations have been designated as "Group I" in this phased building renovation project. The proposed scope of work will provide for the renovation and installation of College standard furniture and office systems within approximately 14,400 square feet of the building's total 57,325 square feet.

Detailed specifications and project plans will be developed by an architect firm to be selected from the pool of approved firms. This package of specifications and plans will be used as the documentation required for public solicitation of construction proposals utilizing the CSP procurement method in accordance with the Texas Government Code, Section 2269.151.

IMPACT OF THIS ACTION

This action will result in improvement of South Campus Student Center workspaces and support areas for thirty-one (31) people within the Learning & Assessment, Student Services, and Registrar & Enrollment Management departments. Additionally, it will provide updates for student areas including the game room.

BUDGET INFORMATION (INCLUDING ANY STAFFING IMPLICATIONS)

The expenditure for this request is currently estimated at \$700,000, but it is anticipated that estimate will change based on final drawings. The final cost from the CSP process will be presented to the Board for approval. This expenditure is funded by the 2015 Bond program as a project development cost for the South Campus Student Center renovation project.

MONITORING AND REPORTING TIMELINE

All services are estimated to be completed within two-hundred seventy (270) calendar days from release to proceed with work.

Purchase Request #5 Regular Board Meeting September 13, 2016 Consideration of Approval of Method of Procurement for the South Campus Student Center Renovation

ATTACHMENTS

None

Bryan Jones	281-998-6343	Bryan.jones@sjcd.edu
Bill Dowell	281-998-6122	William.dowell@sjcd.edu
Ann Kokx-Templet	281-998-6103	Ann.kokxtemplet@sjcd.edu

Purchase Request #6
Regular Board Meeting September 13, 2016
Consideration of Approval to Contract for Architect Services for
South Campus Student Center Renovation

ADMINISTRATION RECOMMENDATION/REPORT

It is recommended that the Board of Trustees delegate authority to the Chancellor to select a firm to provide architectural design services necessary to support the South Campus Student Center renovation project.

BACKGROUND

The South Campus Student Center has been designated for renovation with the 2015 Bond program. The proposed renovation will be carried out incrementally, with the east half of second floor and portions of the west half of the first floor being identified as the first phase of the building renovation project.

The groups identified for priority in occupying these renovated spaces are the Learning and Assessment, Student Services, and Registrar and Enrollment Management departments and select student areas. These organizations have been designated "Group I" in this phased building renovation project. The proposed scope of work will provide for the renovation and installation of College standard furniture and office systems within approximately 14,400 square feet of the building's total 57,325 square feet.

A pool of architect firms was approved by the Board of Trustees at the June 6, 2016 meeting. To assign projects to the firms making up the pool, a review process will be conducted by the College to assess which firm would be best suited for the respective project. Once this review has been conducted, the Chancellor will select the firm which is deemed best suited by the College for design of the South Campus Student Center renovation project.

Architectural design services are classified as professional services pursuant to Section 2254 of the Texas Government Code and are exempt from competitive bidding per Section 44.031(f) of the Texas Education Code.

IMPACT OF THIS ACTION

This action will result in improvement of South Campus Student Center workspaces and support areas for thirty-one (31) people within the Learning & Assessment, Student Services, and Registrar & Enrollment Management departments. Additionally, select student areas will be improved.

BUDGET INFORMATION (INCLUDING ANY STAFFING IMPLICATIONS)

The fee charged by the selected architectural firm for this project will not exceed the rates approved by the Board in June 2016. This expenditure is funded by the 2015 Bond program as a project development cost for the South Campus Student Center renovation project.

MONITORING AND REPORTING TIMELINE

All services are estimated to be completed within two-hundred seventy (270) calendar days from release to proceed with work. This project will be monitored by San Jacinto College Facilities Services personnel.

ATTACHMENTS

None

Bryan Jones	281-998-6343	Bryan.jones@sjcd.edu
Bill Dowell	281-998-6122	William.dowell@sjcd.edu
Ann Kokx-Templet	281-998-6103	Ann.kokxtemplet@sjcd.edu

The Chancellor recommends the Board of Trustees approve the purchase of furniture from Haworth, Furniture Marketing Group (FMG), and Facility Interiors for the South Campus Student Center renovation project.

BACKGROUND

The South Campus Student Center has been designated for renovation with the 2015 Bond program. The proposed renovation will be carried out incrementally in phases, with the east half of second floor and portions of the west side of the first floor as the initial phase in the building renovation project. As part of the first phase renovation, furniture is required to be purchased.

Haworth, FMG, and Facility Interiors were awarded contracts through several cooperative agencies: U.S. Communities contract number 4400003402, National IPA contract number P10-004, and Choice Partners contract number 15/031CG-08 respectively. These contracts comply with the competitive procurement requirement in Section 44.031 of the Texas Education Code and are permitted through Section 791.001(g) of the Texas Government Code.

IMPACT OF THIS ACTION

This action will result in improvement of South Campus Student Center workspaces and support areas for thirty-one (31) people within the Learning & Assessment, Student Services, and Registrar & Enrollment Management departments. Additionally, it will provide updates for student areas.

BUDGET INFORMATION (INCLUDING ANY STAFFING IMPLICATIONS)

The estimated total combined expenditure is \$200,000 with purchases broken down between Haworth, FMG, and Facility Interiors. Furniture purchases will be funded by the 2015 Bond program and will be managed by the Facilities Services department.

MONITORING AND REPORTING TIMELINE

Furniture purchases for this project will be carried out in phases as the incremental renovation of the building progresses. The initial phase of renovation will require two-hundred seventy (270) days to complete. This project will be monitored by San Jacinto College Facilities Services personnel.

ATTACHMENTS

None

Bryan Jones	281-998-6343	Bryan.jones@sjcd.edu
Mike Harris	281-998-6134	Mike.harris@sjcd.edu
Angela Klaus	281-998-6327	Angela.klaus@sjcd.edu

The Chancellor recommends the Board of Trustees approve a contract with Facilities Programming & Consulting (Facilities Programming) for campus site planning services at the North and South Campuses.

BACKGROUND

With the commencement of the 2015 Bond construction, it is prudent that siting, flow, and other geographic concerns be evaluated in order to determine best location for new buildings. The proposed study will provide a comprehensive assessment of the campus's physical configuration, vehicle parking, traffic flows, pedestrian flows, building adjacencies and zones of use, and will make recommendations for not only the new buildings, but also other construction and development at the North and South Campuses for both immediate and future needs.

Architectural services are classified as professional services pursuant to Section 2254 of the Texas Government Code and are exempt from competitive bidding per Section 44.031(f) of the Texas Education Code.

IMPACT OF THIS ACTION

This study will provide information necessary to make an informed decision on the placement of the new 2015 Bond funded buildings, impact on proposed renovation, and relationship to infrastructure projects. This study is essential to understand and document the complex relationships between the various projects and allow for best possible sequencing and placement of buildings. Without this study, building placement and relationship to existing campus traffic, parking, and pedestrian movement may not be optimum.

BUDGET INFORMATION (INCLUDING ANY STAFFING IMPLICATIONS)

The expenditure for this request is \$147,000. This expenditure is funded by the 2015 Bond program as a project development cost for all of the planned projects proposed for the North and South Campuses.

MONITORING AND REPORTING TIMELINE

All services are estimated to be completed within ninety (90) calendar days from release to proceed with work. This work will be monitored by San Jacinto College Facilities Services personnel.

ATTACHMENTS

None

Purchase Request #8 Regular Board Meeting September 13, 2016 Consideration of Approval to Contract for North and South Campus Site Planning Services

Bryan Jones	281-998-6343	Bryan.jones@sjcd.edu
Bill Dowell	281-998-6122	William.dowell@sjcd.edu
Ann Kokx-Templet	281-998-6103	Ann.kokxtemplet@sjcd.edu

The Chancellor recommends that the Board of Trustees approve expenditures for September/October of fiscal year 2016-2017 with Communication Axess Ability Group (CAAG).

BACKGROUND

In accordance with Title II of the Americans with Disability Act (ADA) and Section 504 of the Rehabilitation Act of 1973, the College provides interpreting services to ensure no individual is denied the benefits of, excluded from participation in, or is otherwise subjected to discrimination from an educational program or activity operated by the College due to impaired sensory, manual, or speaking skills.

CAAG has been providing sign language interpreting services to College departments and students who request them since 2011. Their current contract term extends through August 31, 2016 with no additional renewal options available. In July 2016, a new request for proposals was issued to secure these services, but the procurement process is not yet complete. This request is for authorization to extend the current contract term and approve the expenditure of funds through October which will allow CAAG to continue to provide these required services while the College finalizes a new contract with the selected provider.

IMPACT OF THIS ACTION

It is the College's responsibility to provide educational auxiliary aids and services to students with disabilities in a timely manner to ensure effective participation by all students and to remain compliant with the ADA. The number of course hours requiring sign language interpreter services has steadily risen over the years and has exceeded this year's budget projections. Although the College leadership approved hiring five full-time interpreter/educational planners rather than relying solely on an outside contractor for these services, the College has been unable to hire full-time interpreters. Consequently, the College is continuing to utilize an outside provider and will attempt to identify more effective ways to provide services to students.

BUDGET INFORMATION (INCLUDING ANY STAFFING IMPLICATIONS)

The estimated expenditure for two months is \$208,000. This expenditure is funded by the department's 2016-2017 operating budget.

MONITORING AND REPORTING TIMELINE

None

ATTACHMENTS

None

Purchase Request #9 Regular Board Meeting September 13, 2016 Consideration of Approval for Funds for Sign Language Interpreting Services

Laurel Williamson	281-998-6182	Laurel.williamson@sjcd.edu
Joanna Zimmermann	281-922-3455	Joanna.zimmermann@sjcd.edu
Genie Freeman-Scholes	281-998-6349	Genevieve.scholes@sjcd.edu

Purchase Request #10
Regular Board Meeting September 13, 2016
Consideration of Approval to Contract for Aviation Program
Instruction and Support Services

ADMINISTRATION RECOMMENDATION/REPORT

The Chancellor recommends the Board of Trustees approve a contract for aviation-related instruction and support services from Guidance Management Group for the Aeronautical program.

BACKGROUND

The Aeronautical Program provides instruction on the Federal Aviation Administration (FAA) ground school courses in conjunction with external flight providers to students at San Jacinto College. The Professional Pilot Program provides a student with an Associate of Applied Science degree with the successful completion of the ground school course curriculum and co-requisite flight courses. The instruction provides the successful student with the FAA ratings and/or certifications to enter the aviation industry as an entry level flight instructor with local flight providers.

During the last year, the College has experienced difficulties in this program due to a variety of issues including retaining a qualified FAA Chief Ground Instructor. The College has been evaluating the sustainability of the current program and is considering the viability of program options for the future. To this regard, an external contract was sought to provide the necessary qualifications required by the FAA, and to assist with compliance issues identified by the Veterans Administration Office (VA).

Guidance Management Group is the sole qualified provider that will provide an FAA approved chief ground instructor, provide instructional support for all course levels of aeronautical training offered as part of the College's aviation program, and will assist with compliance matters the VA. This procurement is exempt from competitive bidding per Section 44.031(j) of the Texas Education. Sole source number 1465 has been assigned.

IMPACT OF THIS ACTION

The Aeronautical program at San Jacinto College currently holds FAA certification as a ground school for instruction under FAA Part 141. One requirement to meet FAA Part 141 certification is to designate a qualified FAA Chief Ground Instructor. If approved, the program will retain its Part 141 certification with the execution of this contract which designates an individual from Guidance Management Group as the College's Chief Ground Instructor and liaison to the FAA. The coordination of flight courses and oversight of the external flight schools will also be included in the responsibilities of the individual. This individual will monitor and update student FAA records and provide internal support for offices that maintain the invoicing of external flight providers. The maintenance of necessary files for the aeronautical program to assist in compliance with the VA will also be required of this individual.

BUDGET INFORMATION (INCLUDING ANY STAFFING IMPLICATIONS)

The estimated expenditure for this request is \$101,930. This expenditure is funded by the Aeronautical department's 2016-2017 operating budget.

MONITORING AND REPORTING TIMELINE

The term of this agreement shall be for the duration of the Fall 2016 term.

ATTACHMENTS

None

Van Wigginton	281-542-2000	Van.wigginton@sjcd.edu
Jeffrey Parks	281-476-1806	Jeffrey.parks@sjcd.edu
Ann Kokx-Templet	281-998-6103	Ann.kokx-templet@sjcd.edu

Item "A"
Regular Board Meeting September 13, 2016
Approval of the Minutes for the August 15, 2016
Board Workshop and Regular Board Meeting

RECOMMENDATION

The Chancellor requests that the Board of Trustees approve the minutes for the August 15, 2016, Board Workshop and Regular Board Meeting.

San Jacinto College District Board Workshop August 15, 2016 District Administration Building, Suite 201

MINUTES

	Board Workshop Attendees: Agenda Item:	Board Members: Marie Flickinger, Dan Mims, John Moon, Jr., Keith Sinor, Dr. Ruede Wheeler, Larry Wilson Chancellor: Brenda Hellyer Absent: Brad Hance Others: Mini Izaguirre, Chet Lewis, Mandi Reiland, Steve Trncak Discussion/Information
I.	Call the Meeting to Order	Workshop began at 5:00 p.m.
II.	Roll Call of Board Members	Board Members: Dan Mims, Marie Flickinger, John Moon, Jr., Keith Sinor, Dr. Ruede Wheeler, Larry Wilson Absent: Brad Hance
III.	Adjournment to closed or executive session pursuant to Texas Government Code Section 551.074, of the Texas Open Meetings Act	 Adjourned to closed session at 5:01 p.m. a. For the purpose of considering the appointment, employment, evaluation, reassignment, duties, discipline or dismissal of a public officer or employee or to hear complaints or charges against a public officer or employee. Validation of evaluation ratings for members of the Strategic Leadership Team Re-assignments related to retirements, Pathways, and SACSCOC. Chet Lewis, Mandi Reiland, and Steve Trncak were present for this portion of the closed session.
IV.	Reconvene in Open Meeting	Reconvened in open meeting at 6:11 p.m.

V.	Review 2016 –	Mini Izaguirre was present for this item.
	2017 Budget	Brenda Hellyer asked the Board members if after reviewing the draft budget documents, they had any questions.
		Brenda explained that Larry Wilson had asked her about the raises for employees. She stated that there is a \$2.4 million compensation pool for raises. For FY17, the salary increases will be 3.0 percent for valuable ratings, 3.5 percent for notable ratings, and 4.0 percent for exceptional ratings.
		The Board agreed that Chet Lewis would present the 2016 – 2017 budget at the Public Budget Hearing following the Board Workshop.
		Marie Flickinger asked if Chet had heard any updates on the appraisals from the Harris County Appraisal District. Chet responded that he should have the numbers by August 26, 2016.
VI.	Review 2016 – 2018 Strategic Plan and 2016 –	Brenda Hellyer reviewed the 2016 - 2018 strategic plan and explained the 2016 – 2017 Annual Priorities.
	Plan and 2016 – 2017 Annual Priorities	Brenda explained that this action will adopt revisions to the 2018 Strategic Plan including wording changes to the descriptors of the strategic goals and strategy changes. Most significantly, the changes reflected a focus on the next evolution of the College's student success agenda focused on pathways and eliminating barriers for students. No changes were made to the underlying assumptions and the One College vision. The major changes to the strategic goals were updating the strategies under each goal.
		Dr. Wheeler asked for Dr. Hellyer to explain the process for establishing a University Center. Brenda explained that Dr. Williamson and Dr. O'Brien are working through the process. Currently, Lamar University is interested in pursuing a partnership with the College. They will need classrooms, and they will want a presence on campus. Brenda explained that we are targeting our ISD partners to create clear pathways for current teachers to obtain their master's degree at the university center so that they could be
		credentialed to teach college-level courses. Additionally, we have had conversations with Texas Tech, regarding culinary and science pathways. The plan is to be very specific on what each

university will bring to the table, and how San Jacinto College and our region will benefit from this partnership.

Larry Wilson asked when this will begin.

Brenda explained that we are working on the process now and are reviewing the needs in our area.

Dr. Wheeler asked if the 2015 Bond Program will cover these costs.

Brenda explained that the 2015 Bond Program has dollars set aside in a contingency for special projects which could include a remodel for the university center. Additionally, depending on the location of the university center, there are other renovation dollars available.

Larry Wilson mentioned that the University of Houston is expanding its location in Pearland, and he noticed that Alvin Community College (ACC) is selling the property they have in that area.

Brenda stated that ACC agreed to sell its location because of limited offerings. She believes the site has struggled for a few years. The UHCL-Pearland facility expansion was funded through the last legislative session. UHCL will build a health science/classroom building. She explained that they will continue to offer upper level nursing classes which supports a nursing pathway for ADN to BSN which San Jacinto College helped them design.

Marie mentioned that she noticed that there are no San Jac banners in the schools for college days. Marie specifically mentioned Dobie and Beverly Hills and some of the intermediate schools.

Brenda said she would follow up on this.

Brenda reviewed the six annual priorities which are as follows:

- Pathways Design and Implementation (Phase I):
 Improve student learning and success including course completion, retention, and credential completion by scaling-up promising student success strategies, by refining processes and scheduling to be more effective and student focused, by identifying and eliminating barriers, and by aligning with employer and transfer university requirements and expectations.
- Course Material Access and Cost Reduction for Students: Develop strategies to reduce costs to students while ensuring appropriate and high quality educational

resource materials are available and utilized in the classroom. Fiscal Accountability and Responsibility: Redesign and implement new budget process to focus on strategic priorities, enhance revenues, gain operational efficiencies, meet human and physical resource demands, and eliminate activities that do not enhance student success. Bond Programs: Plan, design, and construct facilities and infrastructure to meet student, faculty, staff, and employer needs through collaboration with internal teams and industry/business partners to leverage equipment, facilities, and resources. Talent and Organizational Development: Promote faculty and staff excellence and retention through professional development opportunities targeted at teaching and learning, student success, leadership, and diversity. Positioning for the Future: Develop an understanding of and plans for addressing the changing landscape in higher education nationally, state-wide, and locally and identify ways for the College to expand its competitive advantage. Brenda explained that each SLT member has prepared detailed action plans based on the annual priorities. These plans are then rolled out across the College for implementation. Brenda explained that she would like the Board to review the College's mission and vision at an upcoming meeting. VII. **Update on Fall** Brenda Hellyer reviewed the registration counts as of August 15, 2016. 2016 Enrollment The College-wide unduplicated headcount is up 1.2 percent from last year. The college-wide total of funded contact hours is up 1.1 percent. These numbers include all students who have paid their tuition. Brenda explained that the goal for increase from last year is 3 percent. Larry asked if paid includes athletics students

		Brenda said these numbers do include scholarship students.		
		There has been college-wide work and efforts to increase enrollment.		
VIII.	Review Bond Refinancing Activity	Chet Lewis explained that Moody's and S&P both reaffirmed the College at the same ratings of Aa2 for Moody's and AA for S&P. The plan is to sell bonds on Thursday.		
Proposed procedures and a College create a		Brenda Hellyer distributed the proposed electioneering procedures and asked the Board for input. She recommends the College create a policy and have supporting procedures for electioneering activities.		
		Larry asked who is going to implement the procedures. He explained that you can put this in place but it will be hard to monitor.		
		Marie asked what "designated area" means. She thinks we need to spell that out specifically. Chet explained that they can use the bathroom, they can vote, but they cannot campaign or do "campaign activities." John Moon, Jr. is concerned about prohibiting canopies or umbrellas. Brenda explained that Chet will modify that language and we can add a designated area for canopies and umbrellas. Brenda said that Harris County recommended that we develop procedures and adopt them. Chet Lewis will develop the policy, and it will be brought to the Board next month for approval.		
X.	Discuss Proposed Process for Concealed Carry Procedures	Brenda Hellyer gave an update on where we are in the process for the concealed carry procedures. She explained that last year, she held sessions at each campus in which she presented educational information on the law and how the College would approach the process. Note cards with questions from employees were collected at the sessions and anyone could submit questions on the College's website. A survey to College employees went out in March or April that was designed to collect opinions on the process. A task force will be formed and 213 people volunteered to participate. Chet is going to lead the task force with Chief Caldwell and Jerusha Kasch. There will be representation on the task force of faculty, staff, administrators, and students.		

The Student Government Association held a survey on campus for students. The College will do a more comprehensive survey when classes go back in session.

Brenda met with and submitted an information packet to Greg Smith, the superintendent of Clear Creed ISD. She will be sending this to all of the superintendents of the ISDs in our area.

The plan is to bring draft recommendations to the Board workshop in January or February for review. The procedures must be implemented by August 2017. There may be a need for additional workshops to answer Board questions.

Dan wanted to make sure that the task force is familiar with the regulations and law from the State.

Brenda stated that the task force will be knowledgeable of Senate Bill 11. Chief Caldwell has analyzed what the four year universities have done so far. Brenda will continue to monitor what comes out of legislature this upcoming session.

Keith Sinor stated that people can already carry on campus it is just done illegally. He explained that he does not understand why there is fear on campus regarding the implementation of this law.

Brenda explained that it seems there is a lack of understanding around campus carry and the law.

Brenda explained that many questions from the survey were regarding how the police will know the difference between those that are legally allowed to carry a handgun, and those that are carrying illegally. The task force will recommend training requirements that specifically address this concern.

Marie explained that there was a session that the South Belt Chamber sponsored that Judge Joann Delgado held on campus carry. There were not many employees from San Jacinto College in attendance.

Dan has reviewed the data regarding the number of people that have licenses to carry in Texas versus how many employees the College has and the age of our students. He does not think that that many people will carry or that this will be an issue.

Brenda wanted to make sure the Board was aware of the timeline and the progress on the process so far. She stated that she will update them with information in the future.

XI.	General Discussion of Meeting Items	Brenda explained that after the Board received their Board books there was a date changed on action item XIV for the agreement with Harris County Department of Education. The item that will be voted on tonight has a start date of September 20, 2016.
XII.	Calendar	Brenda reviewed the Board calendar.
XIII.	Adjournment	Workshop adjourned at 6:53 p.m.

San Jacinto College District Board Meeting Minutes

August 15, 2016

The Board of Trustees of the San Jacinto Community College District met at 7:00 p.m., Monday, August 15, 2016, in Room 104 of the Thomas S. Sewell District Administration Building, 4624 Fairmont Parkway, Pasadena, Texas, for the Public Budget Hearing and Regular Board Meeting.

Board of Marie Flickinger **Trustees:** Dan Mims, Chair

John Moon, Jr., Secretary

Keith Sinor, Assistant Secretary

Dr. Ruede Wheeler

Larry Wilson, Vice Chair

Absent: Brad Hance

Chancellor: Brenda Hellyer

Others Present:Joshua BanksBryan JonesRoger Watkins

Dean Barnes Michael Kane Van Wigginton
Rhonda Bell Tami Kelly Qeturah Williams
Allen Bourque Ann Kokx-Templet Laurel Williamson
Pam Campbell Chet Lewis Joshua Wilson

Jahmal Clemons
Janet Cowey
Teri Crawford
Suzanne DeBlanc
Anita Dewease
Bill Dickerson

Larry Logsdon
Kevin McKisson
Kelly Mizell
Kevin Morris
Catherine O'Brien
Alexander Okwonna

Bill Dowell Jeff Parks

Chris Duke Jeannie Peng-Mansyur

Bill Raffetto Kenneth English Amanda Fenwick Shelley Rinehart Martha Robertson George González Rebecca Goosen Shawn Silman Allatia Harris Debbie Smith Linda Harrison Danny Snooks Janice Sullivan Clare Iannelli Rob Stanicic Mini Izaguirre Sallie Kay Janes Steve Trncak Brenda Jones Andrea Vasquez

Public Budget Hearing:

Chair Dan Mims called the hearing to order at 7:01 p.m. Chet Lewis reviewed the 2016 - 2017 budget presentation. There were no comments from the public.

Marie Flickinger asked Chet to explain the interpreting services budget. Chet explained that the College has many hearing impaired students that require interpreting services. We are required by law to provide these services. This service is outsourced. In the past, the College had not been allocating sufficient budget for these services so that is why there is an increase in the budget allocation for the 2016-2017 fiscal year.

Marie asked Chet about the amount of increase in auxiliary services budget and if this was for scholarships.

Chet explained that this increase is for scholarships in the athletics area.

The hearing was adjourned at 7:16 p.m.

Call the Meeting to order:

Chair Dan Mims called the regular meeting of the Board of Trustees to order at 7:16 p.m.

Roll Call of Board Members:

Marie Flickinger John Moon, Jr. Keith Sinor Dr. Ruede Wheel

Dr. Ruede Wheeler Larry Wilson

Absent:

Brad Hance

Invocation and Pledges to the Flags:

The invocation was given by Dr. Laurel Williamson. The pledges to the American flag and the Texas flag were led by John Moon, Jr.

Special Announcements, Recognitions, and Presentations:

- 1. Dr. Laurel Williamson recognized Chris Duke for being elected to the Liberal Education and America's Promise Board of Directors.
- 2. Teri Crawford recognized the marketing department for receiving the Public Relations Society of America Houston Gold Excalibur Award for the 2015 Bond Public Relations Campaign.

Student Success Presentations:

1. Dr. Laurel Williamson presented an update on the College's Pathways work.

Communications to the Board:

- 1. A thank you was sent to the Board from LaToya Gilmore for the plant sent in memory of her grandmother.
- 2. A thank you was sent to the Board from Jeff Parks for the plant sent in memory of his father.

2

Hearing of Such Citizens or Groups of **Citizens Desiring** to be Heard

Before the Board:

There were no citizens desiring to be heard before the Board.

Informative Reports:

Dan Mims indicated such reports were in the board documents.

Motion 9725 Consideration of Approval of Amendment to

Motion was made by Larry Wilson, seconded by Dr. Ruede Wheeler, for Approval of Amendment to the 2015-2016 Budget for Restricted Revenue and Expenses Relating to Federal and State Grants.

the 2015-2016 **Budget for**

Motion Carried.

Restricted Revenue and Yeas: Flickinger, Moon, Jr., Sinor, Wilson, Wheeler

Navs: None

Expenses Relating to Federal and **State Grants**

Motion 9726 Consideration of Approval of **Revisions to the** Strategic Plan and Approval of the 2016 – 2017

Motion was made by Keith Sinor, seconded by John Moon, Jr., for approval of Revisions to the Strategic Plan and Approval of the 2016 – 2017 Annual Priorities for San Jacinto College.

Motion was made by Dr. Ruede Wheeler, seconded by Larry Wilson, for

Annual Priorities for San Jacinto

Motion Carried.

College

Yeas: Flickinger, Moon, Jr., Sinor, Wilson, Wheeler Navs: None

Motion 9727 Consideration of Approval of the

approval of the Renewal of the Articulation Agreement Between San Jacinto Community College District and Lamar University Department of Industrial Engineering.

Renewal of the Articulation Agreement

Between San

Jacinto **Community**

College District and Lamar University **Department of Industrial**

Engineering

Motion Carried.

Yeas: Flickinger, Moon, Jr., Sinor, Wilson, Wheeler

Navs: None

Motion 9728
Consideration of
Approval of
Memorandum of
Understanding
Between Galena
Park Independent

Motion was made by John Moon, Jr., seconded by Keith Sinor, for approval of Memorandum of Understanding Between Galena Park Independent School District and San Jacinto College District for Use of Facilities.

School District and San Jacinto

Motion Carried.

College District for Use of

Yeas: Flickinger, Moon, Jr., Sinor, Wilson, Wheeler

Nays: None

for Use of Facilities

Motion 9729 Consideration of Approval of Clear Horizons Early Motion was made by Keith Sinor, seconded by Marie Flickinger, for Approval of Clear Horizons Early College High School Memorandum of

Understanding.

College High

Motion Carried.

School Memorandum of

Yeas: Flickinger, Moon, Jr., Sinor, Wilson, Wheeler

Understanding Nays: None

Motion 9730 Consideration of Approval of Memorandum of Understanding Between Harris County Motion was made by Dr. Ruede Wheeler, seconded by John Moon, Jr., for Consideration of Approval of Memorandum of Understanding Between Harris County Department of Education and San Jacinto College District. Dan Mims stated that the start date of the agreement is September 20, 2016. The date that was in your Board book has been updated.

Motion Carried.

Department of

College District

Education and Yeas: Flickinger, Moon, Jr., Sinor, Wilson, Wheeler

San Jacinto Nays: None

Motion 9731 Consideration of Approval of Pasadena Early College High Motion was made by John Moon, Jr., seconded by Keith Sinor, for Approval of Pasadena Early College High Schools Memorandum of

Understanding.

Motion Carried.

Schools Memorandum of

Understanding Yeas: Flickinger, Moon, Jr., Sinor, Wilson, Wheeler

Nays: None

Motion 9732 Consideration of Approval of Proposed Budget

for 2016 - 2017

Motion was made by Dr. Ruede Wheeler, seconded by Larry Wilson, for

Approval of Proposed Budget for 2016 – 2017.

Motion Carried.

Yeas: Flickinger, Moon, Jr., Sinor, Wilson, Wheeler

Nays: None

Motion 9733 Consideration of Approval of the 2017 Board of Motion was made by John Moon, Jr., seconded by Keith Sinor, for

Approval of the 2017 Board of Trustees Meeting Dates.

Motion Carried.

Trustees Meeting

Dates

Yeas: Flickinger, Moon, Jr., Sinor, Wilson, Wheeler

Nays: None

Motion 9734 Consideration of Approval of Reauthorization of the Full-time Salary Schedules, Motion was made by Larry Wilson, seconded by Dr. Ruede Wheeler, for Approval of Reauthorization of the Full-time Salary Schedules, Part-time Hourly Pay Rates, and Stipends and Market Premiums for 2016-2017.

Motion Carried.

Part-time Hourly

Pay Rates, and Stipends and Market

Premiums for 2016-2017

Yeas: Flickinger, Moon, Jr., Sinor, Wilson, Wheeler

Nays: None

Motion 9735 Consideration of Approval of the Annual Review of the Investment Motion was made by John Moon, Jr., seconded by Keith Sinor, for

Approval of the Annual Review of the Investment Policy and Strategy of

the College.

Policy and

Strategy of the

College

Motion Carried.

Yeas: Flickinger, Mims, Moon, Jr., Sinor, Wilson, Wheeler

Nays: None

Motion 9736 Consideration of Purchasing Requests Motion was made by Dr. Ruede Wheeler, seconded by John Moon, Jr., for

approval of the purchasing requests.

IFB #16-16

Welding Machine Trainers \$265,000

RFP #16-27

Advanced Manufacturing Training Courses 100,000

RFP #16-24

Moving Services 150,000

Purchase Request #1 -

Annual Renewals 35,193,526

5

Purchase Request #2 -Purchasing Cooperatives

Purchase Request #3 -

Data Networking Equipment 3,100,000

Purchase Request #4 697,000

K-Sim Engine Full Mission Trainer

Purchase Request #5 -

Graduation Event License 108,000

GRAND TOTAL: \$39,613,526

Motion Carried.

Yeas: Flickinger, Moon, Jr., Sinor, Wilson, Wheeler

Nays: None

Motion 9737 Motion was made by Larry Wilson, seconded by Keith Sinor, to approve

Consent Agenda the consent agenda.

Motion Carried.

Yeas: Flickinger, Moon, Jr., Sinor, Wilson, Wheeler

6

Nays: None

Adjournment: Meeting Adjourned at 7:47 p.m.

ADMINISTRATION RECOMMENDATION/REPORT

The Chancellor recommends that the Board of Trustees approve budget transfers for 2015-2016 which have been made in accordance with State accounting procedures.

BACKGROUND

Adoption of the budget by the Board of Trustees in August of each year serves as the authorization to expend funds for the next fiscal year. The budget is adopted by functional classification (or cost elements: Instruction, Academic Support, Student Services, Institutional Support, and Operation and Maintenance of Plant) as defined by the National Association of College and University Business Officers (NACUBO). Realizing that the budget is a viable document that reflects the evolving needs of the College in terms of meeting goals and objectives, occasional movement of budgeted funds between cost elements is desirable and warranted. The budget transfers under consideration represent previously authorized expenditures that are requested to be reclassified from one cost element to another cost element.

IMPACT OF THIS ACTION

Approval of the budget transfers will allow the College to more effectively utilize existing resources in fulfilling its instructional objectives.

BUDGET INFORMATION (INCLUDING ANY STAFFING IMPLICATIONS)

This request is a reclassification of existing authorizations.

MONITORING AND REPORTING TIMELINE

None

ATTACHMENTS

Attachment 1 – Budget Transfers

RESOURCE PERSONNEL

Chet Lewis 281-998-6306 chet.lewis@sjcd.edu Mini Izaguirre 281-998-6347 mini.izaguirre@sjcd.edu

SAN JACINTO COLLEGE DISTRICT Budget Transfers For The September 13, 2016 Board Meeting Budget Transfers Related to Fiscal Year 2015-2016

	ELEMENT OF COST	DEBIT	CREDIT
DISTRICT			
	INSTRUCTION	-	-
	PUBLIC SERVICE	-	-
	ACADEMIC SUPPORT	701	1,663
	STUDENT SERVICES	850	10,000
	INSTITUTIONAL SUPPORT	10,346	9,898
	PHYSICAL PLANT	2,988	-
	AUXILIARY ENTERPRISES	-	-
CENTRAL			
	INSTRUCTION	41,264	159,411
	PUBLIC SERVICE	-	-
	ACADEMIC SUPPORT	121,256	1,410
	STUDENT SERVICES	-	-
	INSTITUTIONAL SUPPORT	-	-
	PHYSICAL PLANT	-	-
	AUXILIARY ENTERPRISES	-	-
NORTH			
	INSTRUCTION	3,049	-
	PUBLIC SERVICE	-	-
	ACADEMIC SUPPORT	-	500
	STUDENT SERVICES	-	-
	INSTITUTIONAL SUPPORT	-	-
	PHYSICAL PLANT	-	-
	AUXILIARY ENTERPRISES	-	-
SOUTH			
	INSTRUCTION	214,896	1,671
	PUBLIC SERVICE	-	-
	ACADEMIC SUPPORT	965	213,157
	STUDENT SERVICES	1,394	-
	INSTITUTIONAL SUPPORT	-	-
	PHYSICAL PLANT	-	-
	AUXILIARY ENTERPRISES	-	-
		397,709	397,709

These transfers reflect adjustments of budgetary allocations between campuses and departments.

RECOMMENDATION

Recommend Board approval of the following Affiliation Agreements:

Central Campus

<u>Department</u> <u>Affiliation Entity</u>

Medical Imaging Program The Rose

South Campus

<u>Department</u> <u>Affiliation Entity</u>

School of Nursing Texas Tech University Health

Sciences Center

Master Clinical Affiliation Agreement Lamar University

North Campus

DepartmentAffiliation EntityEmergency TechnicianPHI Air Medical

Emergency Medical Technician Baylor College of Medicine

Emergency Medical Technician CHCA Bayshore, LP d/b/a Bayshore

Medical Center

RATIONALE

The Affiliation Agreements were reviewed by the College's external legal counsel.

FISCAL IMPLICATIONS TO THE COLLEGE

N/A

CONTACT PERSONNEL

Daniel J. Snooks, Attorney

Laurel Williamson 281-998-6184 laurel.williamson@sjcd.edu

RECOMMENDATION

The next regularly scheduled meeting of the Board of Trustees will be Monday, October 10, 2016.